## Haier SERVICE MANUAL

# Model AS25XCAHRA AS35XCAHRA



## **WARNING**

This service information is designed for experienced repair technicians only and is not designed for use by the general public. It does not contain warnings or cautions to advise non-technical individuals of potential dangers in attempting to service a product. Products powered by electricity should be serviced or repaired only by experienced professional technicians. Any attempt to service or Repair the product or products dealt with in this service information by anyone else could result in serious injury or death

All rights reserved. Unauthorized copying and distribution is a violation of law

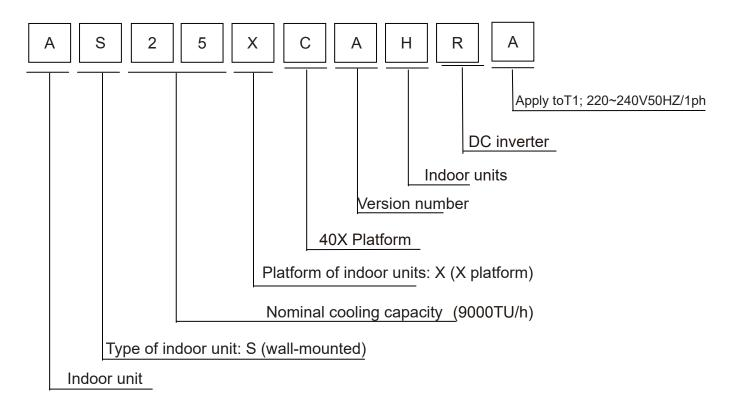
Version: V1 Date: 2021-11-12

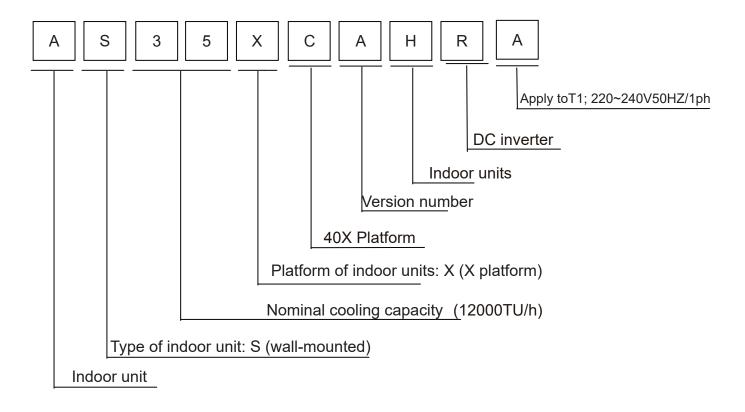
## Contents

1. Introduction	1
2. Features	7
3. Specifications	8
4. Sensors list	9
5. Piping diagrams	10
6. Printed Circuit Board Connector Wiring Diagram	11
7. Functions and Control	14
8. Dimensional drawings	25
9. Center of gravity	25
10. Service diagnosis	26
11. Wiring diagrams	40

#### 1 Introduction

#### 1.1 Model name explanation





#### 1.2 Safety Cautions

Be sure to read the following safety cautions before conducting repair work.

The caution items are classified into "Warning" and "Caution". The "Warning" items are especially important since they can lead to death or serious injury if they are not followed closely. The "Caution" items can also lead to serious accidents under some conditions if they are not followed. Therefore, be sure to observe all the safety caution items described below.

#### About the pictograms

- △ This symbol indicates an item for which caution must be exercised.
  - The pictogram shows the item to which attention must be paid.
- o This symbol indicates a prohibited action.
  - The prohibited item or action is shown inside or near the symbol.
- This symbol indicates an action that must be taken, or an instruction.
  - The instruction is shown inside or near the symbol.

After the repair work is complete, be sure to conduct a test operation to ensure that the equipment operates Normally, and explain the cautions for operating the product to the customer.

#### 1.2.1 Embedded wire checking before installation

Check the embedded wire diameter suitable to request:

(Power supply from indoor:  $2.5 \text{kw} \ge 1.0 \text{mm}^2 3.5 \text{kw}, 5 \text{kw} \ge 1.5 \text{mm}^2 7 \text{kw} \ge 2.5 \text{mm}^2$ ; Power supply from outdoor  $\ge 1.0 \text{mm}^2$ )

Check the embedded wire are four roots, L/N/COM/GND; GND is needed, if not, thunder or high voltage wave from power grid will impact to the performance

Using a multi-meter to test short circuit of the four roots wires, make sure no short circuit happen.





#### 1.2.2 Caution in Repair

#### Warning

Be sure to disconnect the power cable plug from the plug socket before disassembling the equipment for a repair.

Working on the equipment that is connected to a power supply can cause an electrical shook.

If it is necessary to supply power to the equipment to conduct the repair or inspecting the circuits, do not touch any electrically charged sections of the equipment.



If the refrigerant gas discharges during the repair work, do not touch the discharging refrigerant gas .The refrigerant gas can cause frostbite.



When disconnecting the suction or discharge pipe of the compressor at the welded section, release the	
refrigerant gas completely at a well-ventilated place first.	
If there is a gas remaining inside the compressor , the refrigerant gas or refrigerating machine oil	
discharges when the pipe is disconnected, and it can cause injury.	
If the refrigerant gas leaks during the repair work, ventilate the area. The refrigerant gas can generate toxic gases when it contacts flames.	0
The step-up capacitor supplies high-voltage electricity to the electrical components of the outdoor unit.	<b>A</b>
Be sure to discharge the capacitor completely before conducting repair work . A charged capacitor can	
cause an electrical shock.	
Do not start or stop the air conditioner operation by plugging or unplugging the power cable plug.	
Plugging or unplugging the power cable plug to operate the equipment can cause an electrical shock or	$(\mathcal{L})$
fire.	

Warning	
Do not repair the electrical components with wet hands . Working on the equipment with wet hands can cause an electrical shock	$\bigcirc$
Do not clean the air conditioner by splashing water. Washing the unit with water can cause an electrical shock.	$\bigcirc$
Be sure to provide the grounding when repairing the equipment in a humid or wet place, to avoid electrical shock.	
Be sure to turn off the power switch and unplug the power cable when cleaning the equipment. The internal fan rotates at a high speed, and cause injury.	
Do not tilt the unit when removing it. The water inside the unit can spill and wet the furniture and floor.	$\bigcirc$
Be sure to check that the refrigerating cycle section has cooled down sufficiently before conducting repair work. Working on the unit when the refrigerating cycle section is hot can cause burns.	
Use the welder in a well-ventilated place. Using the welder in an enclosed room can cause oxygen deficiency.	0

## 1.2.3 Cautions Regarding Products after Repair

Warning	
Be sure to use parts listed in the service parts list of the applicable model and appropriate tools to	

conduct repair work. Never attempt to modify the equipment. The use of inappropriate parts or tools can	
cause an electrical shock, excessive heat generation or fire.	
When relocating the equipment, make sure that the new installation site has sufficient strength to	
withstand the weight of the equipment.	
If the installation site does not have sufficient strength and if the installation work is not conducted	
securely, the equipment can fall and cause injury.	
Be sure to install the product correctly by using the provided standard installation frame.	For
Incorrect use of the installation frame and improper installation can cause the equipment to fall, resulting	integral
in injury.	units only
Re cure to install the product securely in the installation frame mounted on a window frame	For
Be sure to install the product securely in the installation frame mounted on a window frame.  If the unit is not securely mounted, it can fall and cause injury.	integral
	units only

Warning	
Be sure to use an exclusive power circuit for the equipment, and follow the technical standards related to the electrical equipment, the internal wiring regulations and the instruction manual for installation when conducting electrical work.  Insufficient power circuit capacity and improper electrical work can cause an electrical shock or fire.	
Be sure to use the specified cable to connect between the indoor and outdoor units. Make the connections securely and route the cable properly so that there is no force pulling the cable at the connection terminals.  Improper connections can cause excessive heat generation or fire.	
When connecting the cable between the indoor and outdoor units, make sure that the terminal cover does not lift off or dismount because of the cable.  If the cover is not mounted properly, the terminal connection section can cause an electrical shock, excessive heat generation or fire.	
Do not damage or modify the power cable.  Damaged or modified power cable can cause an electrical shock or fire. Placing heavy items on the power cable, and heating or pulling the power cable can damage the cable.	$\bigcirc$
Do not mix air or gas other than the specified refrigerant (R32) in the refrigerant system.  If air enters the refrigerating system, an excessively high pressure results, causing equipment damage and injury.	
If the refrigerant gas leaks, be sure to locate the leak and repair it before charging the refrigerant. After charging refrigerant, make sure that there is no refrigerant leak.  If the leak cannot be located and the repair work must be stopped, be sure to perform pump-down and close the service valve, to prevent the refrigerant gas from leaking into the room. The refrigerant gas	0

itself	
is harmless, but it can generate toxic gases when it contacts flames, such as fan and other heaters,	
stoves and ranges.	
When replacing the coin battery in the remote controller, be sure to disposed of the old battery to prevent	
children from swallowing it.	
If a child swallows the coin battery, see a doctor immediately.	

Caution	
Installation of a leakage breaker is necessary in some cases depending on the conditions of the installation site, to prevent electrical shocks.	
Do not install the equipment in a place where there is a possibility of combustible gas leaks.  If a combustible gas leaks and remains around the unit, it can cause a fire.	$\bigcirc$
Be sure to install the packing and seal on the installation frame properly. If the packing and seal are not installed properly, water can enter the room and wet the furniture and floor.	

### 1.2.4 Inspection after Repair

Warning	
Check to make sure that the power cable plug is not dirty or loose, then insert the plug into a power outlet all the way.  If the plug has dust or loose connection, it can cause an electrical shock or fire.	
If the power cable and lead wires have scratches or deteriorated, be sure to replace them.  Damaged cable and wires can cause an electrical shock, excessive heat generation or fire.	•

## Warning Do not use a joined power cable or extension cable, or share the same power outlet with other electrical appliances since it can cause an electrical shock, excessive heat generation or fire.

Caution	
Check to see if the parts and wires are mounted and connected properly, and if the connections at the	
soldered or crimped terminals are secure. Improper installation and connections can cause excessive	
heat generation, fire or an electrical shock.	
If the installation platform or frame has corroded, replace it. Corroded installation platform or frame can	
cause the unit to fall, resulting in injury.	
Check the grounding, and repair it if the equipment is not properly grounded. Improper grounding can cause an electrical shock.	
Be sure to measure the insulation resistance after the repair, and make sure that the resistance is 1 M	
ohm or higher.	
Faulty insulation can cause an electrical shock.	
Be sure to check the drainage of the indoor unit after the repair.	
Faulty drainage can cause the water to enter the room and wet the furniture and floor.	

#### 1.2.4 Using Icons

Icons are used to attract the attention of the reader to specific information. The meaning of each icon is described in the table below:

### 1.2.5 Using Icons List

Icon	Type of Information	Description
<b>i</b> Note	Note	A "note" provides information that is not indispensable, but may nevertheless be valuable to the reader, such as tips and tricks.
	Caution	A "caution" is used when there is danger that the reader, through incorrect manipulation, may damage equipment, loose data, get an unexpected result or has to restart (part of) a procedure.
<b>Marning</b>	Warning	A "warning" is used when there is danger of personal injury.
<b>L</b>	Reference	A "reference" guides the reader to other places in this binder or in this manual, where he/she will find additional information on a specific topic.

#### 2.Features



I FEEL:Haier air conditioner can control temperature through a remote controller and perceive the room temperature accurately.



Eco Sensor:Detects the room air conditioners and human activities in real-time monitoring and switches working mode to achieve higher energy efficiency and provide better experience to users.



Self-Clean Freezes the evaporator with moisture in the air, and then removes away dirt in melting, ensuring clean air out of the air conditioner.



56% Steri-Clean: Kills bacteria and viruses by heating the evaporator to 56% high temperature for 30 minutes.



UVC PRO: Inhibits the reproduction of bacteria and sterilizes virus breaks down hydron and oxygen molecule and generates ionic group which inhibits bacteria and sterilizes virus after contacting. Indoor unit test certification ongoing.



Wi-Fi Control Download the Haier hOn App to an Apple or Android smart device, and link the equipment to the smart device for system control from whenever and wherever you want.



2-way piping design: The pipe can shoot out both from left or right side.



Super match: One outdoor unit can match two or more indoor unit.



DIY auto mode: Adjust the last fixed operation mode automatically.



Turbo mode: Quick cooling or heating



Auto restart: Automatic return to previous operation conditions after sudden power blackout



24 hours timer: Use the timer function to set on,or off,or from on to off,or from off to on.



Intergrative valve cover: The valve cover is Intergrative.



Double 8 display: The display is Double 8 mode.



Coanda Plus Airflow: Makes the wind out of the air conditioner further, faster, and stronger, so that the cool air can be evenly delivered to every corner of the room.



Easy to Clean: M arks another monumental step in the upgrade of healthy air innovations that ensures clean airflow out of air conditioner by allowing you to easily take out fan and filter deep cleaning.



Easy to disassemble:Optimizes the structure of the indoor unit of air conditioner by simplifying the disassembly of core components including PCB,motor and fan,making the maintenance and cheaning easier than ever before.

## 3. Specifications

NOMINAL DISTRIBUTION SYSTEM VOLTAGE		
Phase	/	1
Frequency	Hz	50
Voltage	V	220-240

NOMINAL CAPACITY and NOMINAL INPUT					
		20	/25	3	5
		cooling	heating	cooling	heating
Canacity rated	KW	2.8(0.8-3.2)	3.2(0.8-4.2)	3.5(1.0-4.0)	4.2(1.0-5.2)
Capacity rated	Btu/h	9550 (2730-10920)	10920 (2730-14330)	11940 (3410-13650)	14330 (3410-17740)
Power Consumption(Rated)	KW	0.65	0.76	0.88	1.037
SEER/SCOP	W/W	8.8	4.8	8.5	4.75
Annual energy consumption	KWh	111	737	144	825
Moisture Removal	m³/h	1.2	*10 <sup>-3</sup>	1.6*	10-3

TECHNICAL SPECIFICATIONS					
Dimensions	H*W*D	mm	895*236*313		
Packaged Dimensions	H*W*D	mm	964*316*386		
Weight	1	KG	11.3		
Gross weight	1	KG	14		
Color	1	/	White		
Sound level	Sound peessure(Hi/Mid/Lo)	dB(A)	39/32/25/16 40/33/2		
	Sound power(high)	dB(A)	56	57	

Specifications

TECHNICAL SPECIFICATIONS-PARTS					
		20/25 cooling heating	35 cooling heating		
	Туре		Cross f	low fan	
Fan	Motor output W		30	30	
ran	Air flow rate(high)	m³/h	730	800	
	Speed(Hi/Mid/Lo)	rpm	950/800/650	1050/925/800	
Hoot evelopper	Туре		ML fin- φ 5HI-HX tube		
Heat exchanger Segment *stage*fitch		3*20*1.4			
Air direction control			Right,Left,Horizontal,Downward		
Air filter			Removable/Washable/Mildew Proof		
Temperature control Microcomputer Contro			uter Control		

Note: the data are based on the conditions shown in the table below

cooling	heating	Piping length
Indoor: 27°CDB/19°CWB	Indoor:20℃DB	5m
Outdoor: 35℃DB/24℃WB	Outdoor: 7℃DB/6℃WB	3111

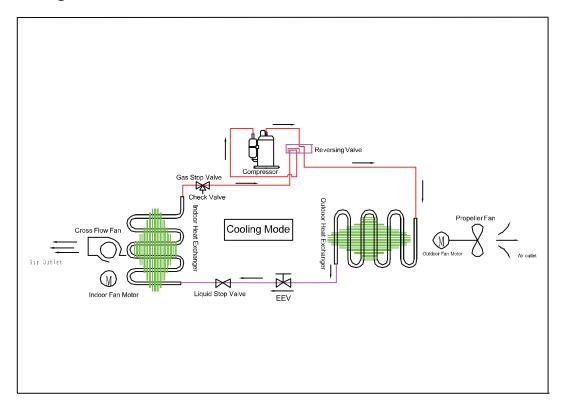
Conversation formulae
Kcal/h= KW×860
Btu/h= KW×3414
cfm=m³/min×35.3

## 4. Sensors list

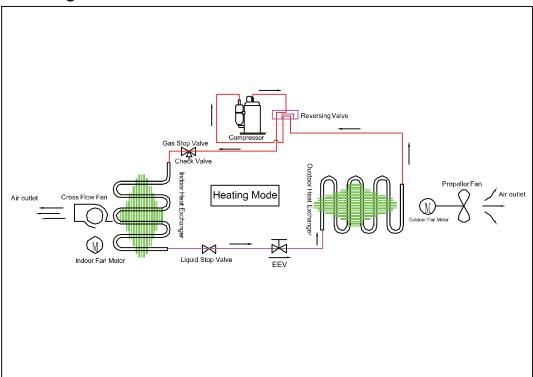
type	Description	Qty
Room sensor	Its used for detecting room temperature	4
Pipe sensor	Its used for detecting temperature of evaporator	1

## 5. Piping diagrams

## Cooling mode



## Heating mode



## 6. Printed Circuit Board Connector Wiring Diagram

#### Connectors

#### PCB(1) (Control PCB)

- 1) CN9 Connector for fan motor
- 2) CN6 Connector for heat exchanger thermistor and Room temperature thermistor
- 3) CN5, CN5' Connector for UP&DOWN STEP motor
- 4) CN11, CN11' Connector for RIGHT&LEFT STEP motor
- 5) CN21 (white line) CN52(black line) Connector for indoor terminal N and L
- 6) CN8 Connector for display board
- 7) CN23 (red line) Connector for communicate between the indoor board and the outdoor board
- 8) CN36 Connector for long-range control
- 9) CN34 Connector for wifi Module
- 10) CN2 Connector for wired controller
- 11) CN51 Connector for room card

Note: Other designations

PCB(1) (Indoor Control PCB)

- 1) CN14 Connector for Forced operation ON / OFF switch
- 2) FUSE1 Fuse 3.15A/250VAC

#### Note: Other designations

PCB(1) (Indoor Control PCB)

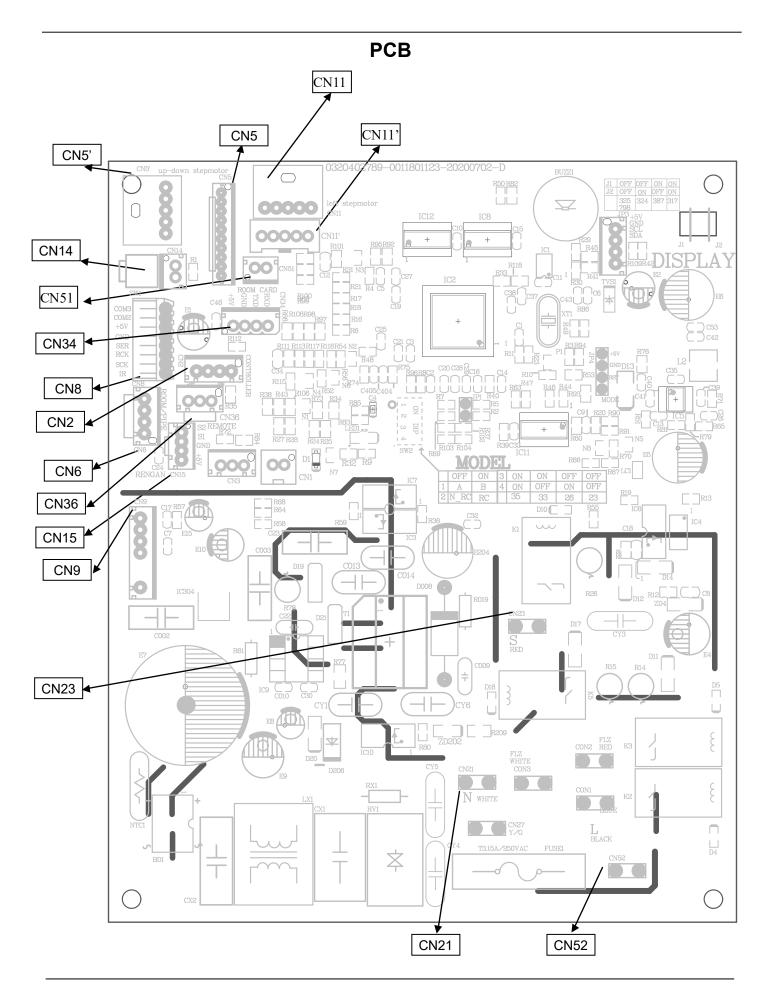
- 1) SW1 Connector for Forced operation ON / OFF switch
- 2) SW2 1 Select remote code A or B, 2 Select room card able or disable, 3,4 Select 23, 26, 33 and 35,
- 3) RV1 Varistor0
- 4) FUSE1 Fuse 3.15A/250VAC

	OFF	ON	3	ON	ON	OFF	OFF
1	A	В	4	ON	OFF	ON	OFF
2	N-RC	RC		35	33	26	23

UNIT MODEL	PCB MODEL			
AS25XCAHRA	0011801123D (23)			
AS35XCAHRA	0011801123D (26)			

J1	OFF	OFF	ON	ON
Ј2	OFF	ON	OFF	ON
DISPLAY SERIES	325/498	324	387/1045	317

UNIT MODEL	DISPLAY MODEL
AS25XCAHRA	0011801045
AS35XCAHRA	0011801045



#### 7. Funcitions and Control

#### 7.1 Main functions and control specification

#### 7.1.1 Automatic operation

When the running mode is turned to automation after starting the system, the system will first determine the running mode according to the current room temperature and then will run according to the determined mode. Tr in the following selection conditions means room temperature, Ts means setting temperature, Tp means temperature of indoor coil pipe

Tr≥Ts-3 C Choose Cooling Mode
Tr<Ts-3 C Choose Heating Mode

After turning to the automation mode, the running mode can be switched between cooling mode, fan mode and heating mode according to the change of the indoor ambient temperature. But the automatic conversion between cooling mode and heating mode must be conducted after 15 minutes.

#### 7.1.2 Cooling operation mode

Temperature control range: 16 ℃---30 ℃

Temperature difference:  $\pm 1^{\circ}$ C

\* Control features: When Tr(input airflow)>Ts(set temperature) $^{\circ}$ C, the compressor will be opened, the indoor fan will operate at the set speed and the mode signal will be sent to the outdoor system. When Tr (input airflow) < Ts (set temperature) $^{\circ}$ C, the compressor will be opened, the indoor fan will operate at the set speed and the mode signal will be sent to the outdoor system. The system will keep the original status if Tr= Ts.

Airflow speed control: (temperature difference 1℃)

Automatic: When Tr≤Ts+3℃, high speed.

When Ts+1 °C≤Tr<Ts+3 °C, medium speed

When Tr<Ts+1°C, low speed

When the sensor is off, low speed

When the airflow speed has no delay from the high to low switching, the speed should be delayed for 3 minutes (remain at high speed for 3 minutes.) before the next switch. Manus: When the system is operating, you can set the high, medium or low speed manually. (When the sensor is on or off, the system will change the speed 2 seconds after receiving the signal.)\*Airgate location control: the location for the airgate can be set according to your needs.\*Defrosting function: preventing the frosting on the indoor heat exchanger (when cooling or dehumidifying). When the compressor works continuously for 6 minutes and the temperature of the indoor coils has been below one centigrade for 10 seconds, the compressor will be stopped and the malfunction will be recorded in the malfunction list. The indoor system will continue to run. When the temperature of the indoor coil is raised to 9 °C, the compressor will be restarted again (the requirement of 3 minutes' delay should be satisfied.)

- \* timing system on/off function.
- \* Dormant control function.

#### 7.1.3 Dehumidifying mode.

\* temperature control range: 16---30°C

\* temperature difference: ±1°C

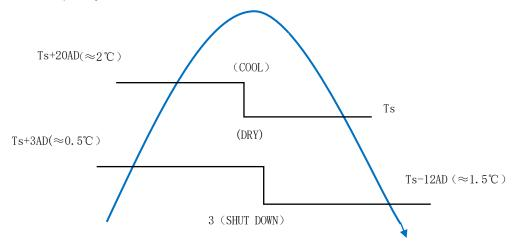
Control feature: send the dehumidifying signal to the outdoor system.

When Tr>Ts+2℃, the compressor will be turned on, the indoor fan will operate at the set speed.

When Tr is between the Ts and Ts+2 $^{\circ}$ C, the outdoor system will operate at the high dehumidifying frequency for 10 minutes and then at the low dehumidifying mode for six minutes. The indoor fan will operate at low speed.

When Tr< Ts-1.5 $^{\circ}$ C, the outsystem will be stopped, the indoor fan will be stopped for 3 minutes and then turned to the low speed option.

All the frequency converses have a  $\pm 1^{\circ}$ C difference.



\* Wind speed control: Automatic:

When Tr≥ Ts+ 5°C, high speed.

When Ts+3 $^{\circ}$ C $\leq$ Tr< Ts+5 $^{\circ}$ C, medium speed.

When Ts+2 $^{\circ}$ C $\leq$ Tr< Ts+3 $^{\circ}$ C, low speed.

When Tr<Ts+2℃, light speed.

If the outdoor fan stopped, the indoor fan will be paused for 3 minutes.

If the outdoor fan stopped for more than 3 minutes and the outdoor system still operates, the system will be changed into light speed mode.

When the airflow speed has no delay from the high to low switching, the speed should be delayed for 3 minutes (remain at high speed for 3 minutes.) before the next switch.

Manual: When the sensor is off or Tr< Ts+3 $^{\circ}$ C, the manual operation can not be made. (obligatory automatic operation.)

- \*Airgate location control: the location for the airgate can be set according to your needs.
- \*Defrosting function: preventing the frosting on the indoor heat exchanger (when cooling or dehumidifying). When the compressor works continuously for 6 minutes and the temperature of the indoor coils has been below  $1^{\circ}$ C for 10 seconds, the compressor will be stopped and the malfunction will be recorded in the malfunction list. The indoor system will continue to run. When the temperature of the indoor coil is raised to  $9^{\circ}$ C, the compressor will be restarted again (the requirement of 3 minutes' delay should be satisfied.)
- \* Coil protection (synchronic overheating protection) are installed for the four directions latch malfunctions when dehumidifying.
- \* Timing system on/off function.
- \* Dormant control function.

## 7.1.4 Heating operation mode.

\* temperature control range: 16---30°C

\* temperature difference:  $\pm 1^{\circ}$ C

\* control feature: the temperature compensation is automatically added and the system will send the heating signals to the outdoor system.

If Tr+0.5°C≤Ts, the outdoor compressor is turned on, the indoor fan will be at the cold air proof mode.

If Tr>Ts+1.5℃, the outdoor system is turned off, the indoor fan will be at the heat residue sending mode.

\*Indoor fan control

manual control: You can choose high, medium, low and automatic speed control.

Automatic: When Tr<Ts, high speed.

When Ts≤Tr≤Ts+2°C, medium speed.

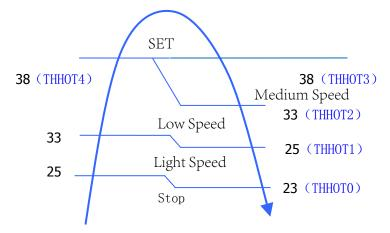
When Tr> Ts+2<sup>°</sup>C, low speed.

When the airflow speed has no delay from the high to low switching, the speed should be delayed for 3 minutes (remain at high speed for 3 minutes.) before the next switch.

\*Airgate location control: the location for the airgate can be set according to your needs.

Coldair proof operation

1. The fan control functions as below:



\* Residue heat sending. The indoor fan will send the residue heat at a low speed for 20 seconds.

If other conditions are satisfied, when the compressor stops, the indoor system will operate at a light speed. The indoor fan will stop when the coil temperature is below the THHOT0.

- \* Defrosting. When the system receives the defrosting signal from outdoors, the indoor fan will stop and the indoor temperature display won't change. At the time, any indoor coil malfunctions will be neglected. When the outdoor defrosting finishes, the coil malfunction will still be neglected until the compressor has been started up for 30 seconds. The indoor temperature display will not change and the system operates at the cold air proof mode.
- \* Automatic heating temperature compensation: when the system enters the heating mode, the temperature compensation (4°C) will be added. When the status is switched off, the compensation will be erased.

#### 7.1.5 Strength operation

The system enters the mode after receiving the 'strength signal'.

Send strength operation signal to the outdoor system.

The mode change finishes the strength operation.

Entering 'mute', you can have normal operation or signal control such as timing to finish the strength operation.

When the system is at the automatic option with the strength/ mute function, if the system enters the cooling mode, the cooling strength/ mute function will be offered; if the system enters the heating mode, then the heating strength/ mute function will be offered; if the system enters the airflow mode, there will be no strength/ mute function.

#### 7.1.6 Mute operation

The system enters the mode after receiving the 'mute signal'.

- a. Mute heating: the airflow speed is slight, the system sends the mute signal to the outdoor system.
- b. mute cooling: the airflow speed is slight, the system sends the mute signal to the outdoor system.

When the compressor operates, the airflow speed is mute speed. EEPROM is adaptable.

Mute operation can not work under the dehumidifying and airflow-sending operation.

#### 7.1.7 Air refreshing (This model does not choose)

After receiving the signal from the remote control, (HV series: the background light of the 'health' logo is green. HS series: the 'health' indicator will be lighted). If the fan operates, the Nano-Aqua operates to realize the ions sending function.

If the indoor fan stops, the Nano-Aqua is turned off.

When the Nano-Aqua is turned off, if the air refreshing system is turned on, the Nano-Aqua will be turned on when the fan operates.

#### **7.1.8** Timing

You can set 24 hours' on/off timing accordingly. After the setting, the timing indicator will be lightened. Also, the light will be turning off after the timing is finished. The followings are several timing methods.

- **1.system /on timing:** The timing indicator will be lightened and the indoor system is under the waiting mode. The light will be turned off when the timing is finished and the rest of the system will operate under a normal condition. The timing starts since the last reception of the timing signal.
- **2.system /off timing:** When the system is turned on, the timing indicator is lightened, the rest of the system will operated under a normal condition. When set time comes, the indicator light will be turned off and the system will be turned off. If you have set the dormant functions, the order of your settings will be operated according to the timing settings.
- 3 .system /on and off timing: The settings will be completed according to the orders..

#### 7.1.9 Dormant operation

The dormant timing is an eight hours unadaptable one. The timing signs are shown on the display board,if the model have timing or sleeping signs.

- 2.1 Under the cooling/ dehumidifying operation, after the setting of the dormant operation, the set temperature will be raised for 1 centigrade after 1 hour's operation and will be raised for 1 centigrade 1 hour later. The system will keep this status for 6 hours and then close.
- 2.2 Under the heating mode, after the setting of the dormant operation, the setting temperature will fall 2 centigrade after 1 hour's operation and will fall 2 centigrade 1 hour later. 3 hours after the preceding

operations, the set temperature will be raised for 1 centigrade and the system will keep this status for 3 hours and then close down.

2.3 During the dormant time, except the change of the system mode or a new press on the dormant setting keys, the timing of the 8 hours dormancy will take the first timing as the start time, any presses on other keys will not affect the original timing.

2.4 Indoor fan control under the dormant operation.

If the indoor fan is at the high speed before the dormant operation setting, the speed will be turned to medium after the setting. If the fan is at the medium speed before the dormant setting, the speed will be turned to low after the setting. If the fan is at the low speed before the dormant setting, the speed will not change.

#### 7.1.10 Urgent on/off input

Press the urgency button the buzzer will ring. The system will enter the automatic mode if you don't press the button for more than 5 seconds.

Under the system off mode, if you press the urgency key for 5 to 10 seconds, the system will start the test operation.

Under the system off mode, if you press the urgency key for 10 to 15 seconds, the display screen will show the resume of the last malfunction.

If the system is under operation, the press on the urgency key will stop it.

Under the system off mode, the display screen will show automatic running sign.

Under the system off mode, the system will not receive the remote control signal if the press on the urgency key doesn't last for 15 seconds or if the key is loosened.

Urgency operation: If you press the urgency key for less than 5 seconds, the buzzer will ring when you press the on/off key. The system will enter the urgency operation when the urgency key is loosened. The urgency operation is fully automatic.

Test operation.

The inlet temperature sensor doesn't work, the indoor fan and the indoor air direction board motor works synchronically. High speed airflow, cooling, outdoor system on, etc, will send the ambient temperature 30 centigrade and coil temperature 16 centigrade information to the outdoor system.

Test operation

The defrost protection of the evaporator doesn't work.

The temperature control doesn't work.

The test operation will be finished in 30 minutes.

The test operation can be stopped by the relative commands from the remote control.

#### 7.1.11 Low load protection control

In order to prevent the frosting of the indoor heat interaction device, the outdoor system will be stopped if the indoor heat interaction temperature is below 1°C centigrade for 5 minutes, but the fan will continue to operate. The outdoor system will be started again when the heat interaction temperature is above 9 centigrade and the system has been stopped for 3 minutes. The malfunction will be stored in the malfunction resume and will not be revealed

#### 7.1.12 High load protection control

The outdoor system will be stopped if the coil temperature is above  $63^{\circ}$ C for 2 minutes. The indoor fan will be controlled by the thermostat. The outdoor system can be restarted when the coil temperature is below  $45^{\circ}$ C and the system has been stopped for 3 minutes. The malfunction will be stored in the malfunction resume and will not be revealed.

#### 7.1.13 Abnormal operation of indoor system

When the outdoor system operates, if the indoor system operation differs from the outdoor system, the abnormal operation malfunction will be reported. 10s after the report, the indoor system will be closed.

Outdoor system mode	Indoor system mode	conflicts
cooling	heating	yes
cooling	cooling	no
cooling	airflow	no
heating	heating	no
heating	airflow	yes
heating	cooling	yes

#### 7.1.14 Malfunction list resume.

Nothing is presented if there is no code list.

The malfunction display will automatically finish in 10 seconds.

The remote control only receives the signals for stop. According to the signals, the malfunction resume presentation finishes.

The resume restores after the power supply restores.

#### 7.1.15 Abnormality confirmation approaches

#### 1. indoor temperature sensor abnormality:

Under the operation, the normal temperature ranges from 120 degree to -30 degree. When the temperature goes beyond this range, the abnormality can be confirmed. If the temperature goes back into the range, the system will automatically resume.

#### 2 .indoor heat interaction sensor abnormality:

Under the operation, the normal temperature ranges from 120 degree to -30 degree. When the temperature goes beyond this range, the abnormality can be confirmed. If the temperature goes back into the range, the system will automatically resume.

#### 3 .indoor malfunction:

Out door malfunction: When the indoor system receives the outdoor malfunction codes, it will store the code into E2 for the malfunction list resume. The indoor system will continue to operate according to the original status, the malfunction code will not be revealed or processed.

#### 4. transmission abnormality:

If the indoor system can't receive the outdoor system for 8 minutes, the communication abnormality can be confirmed and reported and the outdoor system will be stopped.

#### 7.1.16 Single indoor system operation

- \* Enter condition: First, set the high speed airflow and 30 centigrade set temperature, then press the dormant keys for 6 times within 7 seconds, the system will feedback with 6 rings.
- \* After the system enters the separate indoor system operation mode, the indoor system will operate according to the set mode and neglect the communication signals of the outdoor system. However, it has to send signals to the outdoor system.
- \* Quitting condition: This mode can be quitted after receiving the quitting signal from the remote control or urgency system. The indoor system thus can quit the single operation mode.

#### 7.1.17 Power cut compensation

- \* Entering condition: Press dormant button 10 times within 7 second, the buzzer will ring 4 times and the present system status will be stored into the EEPROM of the indoor system.
- \* After entering the power cut compensation mode, the processing of the indoor system should be as the followings:

Remote control urgency signal: operate according to the remote control and the urgent conditions, the present status will be stored into the EEPROM of the indoor system.

\* Quitting conditions: Press dormant button 10 times within 7 seconds and the buzzer will ring twice.

#### 7.1.18 Test program

First, connect the test program terminal on the mainboard. Then connect the system to the power circuit The test program will operate as follows.

HV series display: The buzzer rings for one time—the signal will be sent to outdoor system for 0.5 second— the violet is sent for 0.5-- the background light turns to white—the background light turns to white—the background light turns to white—the background light is fully lighted for 0.5 second—LED screen lights for 0.5 second—the step-in motor fully output for 0.5 second—then the motor doesn't output for 0.5 second—the motor fully output again for 0.5 second. The test program finishes.

#### 7.1.19 Time cutting function:

Connect the test program terminal on the mainboard after connecting the system to the power circuit. The CPU of the main control will be 60 times faster.

#### 7.1.20 Room card function:

- 1. If the SW2 code chooses the room card is invalid(SW2\_2 is OFF), the remote control, wire control, long-range control, room card (closed is on, disconnect is off) are effective.
- 2. If the SW2 code chooses the room card is valid(SW2\_2 is ON), you need to insert the room card first. And then received the start signal of remote control, or wire control, or long-range control, the machine can run.

## 7.2 Value of thermistor

### Room sensor and Pipe Sensor

Room sensor

R25°C=23K $\Omega \pm 2\%$ 

B25℃/50℃=4200K±1%

$R25^{\circ}C = 23K\Omega + 2\%$					
Temp.(°C)	Resistor (KΩ)	Temp. (°C)	Resistor (KΩ)	Temp. (°C)	Resistor $(K\Omega)$
-20	266.905	18	32.215	56	6.1
-19	250.866	19	30.671	57	5.87
-18	235.895	20	29.21	58	5.65
-17	221.911	21	27.828	59	5.44
-16	208.838	22	26.521	60	5.24
-15	196.609	23	25.283	61	5.04
-14	185.163	24	24.111	62	4.86
-13	174.443	25	23	63	4.68
-12	164.399	26	21.94	64	4.51
-11	154.983	27	20.94	65	4.35
-10	146.153	28	19.99	66	4.19
-9	137.87	29	19.09	67	4.04
-8	130.096	30	18.23	68	3.9
-7	122.799	31	17.42	69	3.76
-6	115.946	32	16.65	70	3.63
-5	109.51	33	15.97	71	3.5
-4	103.462	34	15.22	72	3.38
-3	97.779	35	14.56	73	3.26
-2	92.437	36	13.93	74	3.15
-1	87.415	37	13.34	75	3.04
0	82.691	38	12.77	76	2.94
1	78.248	39	12.23	77	2.84
2	74.067	40	11.71	78	2.74
3	70.133	41	11.22	79	2.65
4	66.43	42	10.76	80	2.56
5	62.943	43	10.31		
6	59.659	44	9.89		
7	56.566	45	9.49		
8	53.651	46	8.1		
9	50.904	47	8.74		
10	48.314	48	8.39		
11	45.872	49	8.05		
12	43.569	50	7.73		
13	41.395	51	7.43		

R25°C=10K $\Omega \pm 2\%$ 

#### B25℃/50℃=3700K±2%

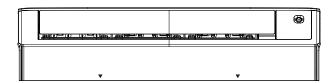
Temp.((°C))	Max.(KΩ)	Normal(KΩ)	Min.(KΩ)	Toleran	ce(℃)
-30	165.2170	147.9497	132.3678	-1.94	1.75
-29	155.5754	139.5600	125.0806	-1.93	1.74
-28	146.5609	131.7022	118.2434	-1.91	1.73
-27	138.1285	124.3392	111.8256	-1.89	1.71
-26	130.2371	117.4366	105.7989	-1.87	1.70
-25	122.8484	110.9627	100.1367	-1.85	1.69
-24	115.9272	104.8882	94.8149	-1.83	1.67
-23	109.4410	99.1858	89.8106	-1.81	1.66
-22	103.3598	93.8305	85.1031	-1.80	1.64
-21	97.6556	88.7989	80.6728	-1.78	1.63
-20	92.3028	84.0695	76.5017	-1.76	1.62
-19	87.2775	79.6222	72.5729	-1.74	1.60
-18	82.5577	75.4384	68.8710	-1.72	1.59
-17	78.1230	71.5010	65.3815	-1.70	1.57
-16	73.9543	67.7939	62.0907	-1.68	1.55
-15	70.0342	64.3023	58.9863	-1.66	1.54
-14	66.3463	61.0123	56.0565	-1.64	1.52
-13	62.8755	57.9110	53.2905	-1.62	1.51
-12	59.6076	54.9866	50.6781	-1.60	1.49
-11	56.5296	52.2278	48.2099	-1.58	1.47
-10	53.6294	49.6244	45.8771	-1.56	1.46
-9	50.8956	47.1666	43.6714	-1.54	1.44
-8	48.3178	44.8454	41.5851	-1.51	1.42
-7	45.8860	42.6525	39.6112	-1.49	1.40
-6	43.5912	40.5800	37.7429	-1.47	1.39
-5	41.4249	38.6207	35.9739	-1.45	1.37
-4	39.3792	36.7676	34.2983	-1.43	1.35
-3	37.4465	35.0144	32.7108	-1.41	1.33
-2	35.6202	33.3552	31.2062	-1.38	1.31
-1	33.8936	31.7844	29.7796	-1.36	1.29
0	32.2608	30.2968	28.4267	-1.34	1.28
1	30.7162	28.8875	27.1431	-1.32	1.26
2	29.2545	27.5519	25.9250	-1.29	1.24
3	27.8708	26.2858	24.7686	-1.27	1.22
4	26.5605	25.0851	23.6704	-1.25	1.20
5	25.3193	23.9462	22.6273	-1.23	1.18
6	24.1432	22.8656	21.6361	-1.20	1.16
7	23.0284	21.8398	20.6939	-1.18	1.14
8	21.9714	20.8659	19.7982	-1.15	1.12
9	20.9688	19.9409	18.9463	-1.13	1.09
10	20.0176	19.0621	18.1358	-1.11	1.07


11					i unc	ions and Cont
13	11	19.1149	18.2270	17.3646	-1.08	1.05
14         16.67/11         15.8601         15.2657         -1.01         0.99           15         15.9366         15.2770         14.6315         -0.98         0.96           16         15.2385         14.6288         14.0271         -0.96         0.94           177         14.5748         14.0079         13.4510         -0.93         0.92           18         13.9436         13.4185         12.9017         -0.91         0.90           19         13.3431         12.8572         12.3778         -0.88         0.87           20         12.7718         12.3223         11.8780         -0.86         0.85           21         12.2280         11.8126         11.4011         -0.83         0.83           21         12.2280         11.8126         11.4011         -0.83         0.83           22         11.7102         11.3267         10.9459         -0.81         0.80           23         11.2172         10.8634         10.5114         -0.78         0.75           24         10.7475         10.4216         10.0864         -0.75         0.75           25         10.3000         10.0000         9.7000         -0.75	12	18.2580	17.4331	16.6305	-1.06	1.03
15         15,9368         15,2770         14,6315         -0,98         0.96           16         15,2385         14,6268         14,0271         -0,96         0.94           17         14,5748         14,0079         13,4510         -0,93         0.92           18         13,3436         13,4185         12,9077         -0,91         0.90           19         13,3431         12,8672         12,3778         -0,88         0.87           20         12,7718         12,3223         11,8780         -0,86         0.85           21         12,2280         11,8188         11,4011         -0,83         0.83           22         11,7102         11,3267         10,9499         -0,81         0.80           23         11,2172         10,8634         10,5114         -0,76         0.76           24         10,7475         10,4216         10,0964         -0,75         0.75           25         10,3000         10,0000         9,7000         -0,75         0,75           26         9,8975         9,5974         9,2980         -0,76         0,76           27         9,5129         9,2132         8,9148         -0,80         0,80	13	17.4442	16.6782	15.9315	-1.03	1.01
16         15.2385         14.6268         14.0271         -0.96         0.94           17         14.5748         14.0079         13.4510         -0.93         0.92           18         13.9436         13.4185         12.9017         -0.91         0.90           19         13.3431         12.8572         12.3778         -0.86         0.85           20         12.7718         12.3223         11.8780         -0.86         0.85           21         12.2220         11.8126         11.4011         -0.83         0.83           22         11.7102         11.3267         10.9499         -0.81         0.80           23         11.2172         10.8834         10.5114         -0.76         0.76           24         10.7475         10.4216         10.0964         -0.75         0.75           25         10.3000         10.0000         9.7000         -0.75         0.76           26         9.8975         9.5974         9.2980         -0.76         0.76           27         9.5129         9.2132         8.9486         0.84         0.83           29         8.7442         8.4964         8.2013         -0.97         0.86 <td>14</td> <td>16.6711</td> <td>15.9601</td> <td>15.2657</td> <td>-1.01</td> <td>0.99</td>	14	16.6711	15.9601	15.2657	-1.01	0.99
17         14,6748         14,0079         13,4510         -0.93         0.92           18         13,9436         13,4185         12,9017         -0.91         0.90           19         13,3431         12,8572         12,3778         -0.88         0.87           20         12,7718         12,3223         11,8780         -0.86         0.85           21         12,2280         11,8126         11,4011         -0.83         0.83           22         11,7102         11,3267         10,9459         -0.81         0.80           23         11,2172         10,8634         10,5114         -0.78         0.75           24         10,7475         10,4216         10,0964         -0.75         0.75           25         10,3000         10,0000         9,7000         -0.75         0.75           26         9,8975         9,5974         9,2890         -0.76         0.76           27         9,5129         9,2132         8,9148         -0.80         0.80           28         9,1454         8,2465         8,5496         8,049         0.83           29         8,7942         8,4984         8,2013         -0.87         0.86	15	15.9366	15.2770	14.6315	-0.98	0.96
18	16	15.2385	14.6268	14.0271	-0.96	0.94
19	17	14.5748	14.0079	13.4510	-0.93	0.92
20         12.7718         12.3223         11.8780         -0.86         0.85           21         12.2280         11.8126         11.4011         -0.83         0.83           22         11.7102         11.3267         10.9459         -0.81         0.80           23         11.2172         10.8634         10.5114         -0.78         0.78           24         10.7475         10.4216         10.0964         -0.75         0.75           25         10.3000         10.0000         9.7000         -0.76         0.75           26         9.8978         9.5974         9.2980         -0.76         0.76           27         9.5129         9.2132         8.9148         -0.80         0.80           28         9.1454         8.8465         8.5496         -0.80         0.80           30         8.4583         8.1621         7.8691         -0.91         0.90           31         8.1371         7.8428         7.5522         -0.95         0.93           32         7.8299         7.5737         7.2498         -0.98         0.97           33         7.5359         7.2461         6.9611         -1.02         1.00	18	13.9436	13.4185	12.9017	-0.91	0.90
21         12.2280         11.8126         11.4011         -0.83         0.83           22         11.7102         11.3267         10.9459         -0.81         0.80           23         11.2172         10.8634         10.5114         -0.78         0.78           24         10.7475         10.4216         10.0964         -0.75         0.75           25         10.3000         10.0000         9.7000         -0.76         0.75           26         9.8975         9.5974         9.2880         -0.76         0.76           27         9.5129         9.2132         8.9148         -0.80         0.80           28         9.1454         8.8465         8.5496         -0.84         0.83           29         8.7942         8.4964         8.2013         -0.87         0.96           30         8.4583         8.1621         7.8691         -0.91         0.90           31         8.1371         7.8428         7.5522         -0.95         0.93           32         7.8299         7.5377         7.2498         -0.96         0.97           33         7.5359         7.2441         6.9611         -1.02         1.00	19	13.3431	12.8572	12.3778	-0.88	0.87
22         11.7102         11.3267         10.9459         -0.81         0.80           23         11.2172         10.8634         10.5114         -0.78         0.78           24         10.7475         10.4216         10.0964         -0.75         0.75           25         10.3000         10.0000         9.7000         -0.75         0.76           26         9.8975         9.5974         9.2980         -0.76         0.76           27         9.5129         9.2132         8.9148         -0.80         0.80           28         9.1454         8.8465         8.5496         -0.84         0.83           29         8.7942         8.4964         8.2013         -0.87         0.86           30         8.4583         8.1621         7.8891         -0.91         0.90           31         8.1371         7.8428         7.5522         -0.95         0.93           32         7.8299         7.5377         7.2498         -0.99         0.97           33         7.5359         7.2461         6.9611         -1.02         1.00           34         7.2546         6.9673         6.6854         -1.06         1.04      <	20	12.7718	12.3223	11.8780	-0.86	0.85
23         11.2172         10.8634         10.5114         -0.78         0.78           24         10.7475         10.4216         10.0964         -0.75         0.75           25         10.3000         10.0000         9.7000         -0.75         0.76           26         9.8975         9.5974         9.2980         -0.76         0.76           27         9.5129         9.2132         8.9148         -0.80         0.80           28         9.1454         8.8465         8.5496         -0.84         0.83           29         8.7942         8.4964         8.2013         -0.87         0.86           30         8.4583         8.1621         7.8691         -0.91         0.90           31         8.1371         7.8428         7.5522         -0.95         0.93           32         7.8299         7.5377         7.2498         -0.98         0.97           33         7.5359         7.2461         6.9611         -1.02         1.00           34         7.2546         6.9673         6.6854         -1.06         1.04           35         6.9852         6.7008         6.4222         -1.10         1.07	21	12.2280	11.8126	11.4011	-0.83	0.83
24         10.7475         10.4216         10.0964         -0.75         0.75           25         10.3000         10.0000         9.7000         -0.76         0.75           26         9.8975         9.5974         9.2980         -0.76         0.76           27         9.5129         9.2132         8.9148         -0.80         0.80           28         9.1454         8.8465         8.5496         -0.84         0.83           29         8.7942         8.4964         8.2013         -0.87         0.86           30         8.4583         8.1621         7.8691         -0.91         0.90           31         8.1371         7.8428         7.5522         -0.95         0.93           32         7.8299         7.5377         7.2498         -0.98         0.97           33         7.5559         7.2461         6.9611         -1.02         1.00           34         7.2646         6.9673         6.6864         -1.06         1.04           35         6.9852         6.7008         6.4222         -1.10         1.07           36         6.7273         6.4459         6.1707         -1.13         1.11	22	11.7102	11.3267	10.9459	-0.81	0.80
25         10.3000         10.0000         9.7000         -0.75         0.75           26         9.8975         9.5974         9.2980         -0.76         0.76           27         9.5129         9.2132         8.9148         -0.80         0.80           28         9.1454         8.8465         8.5496         -0.84         0.83           29         8.7942         8.4964         8.2013         -0.87         0.86           30         8.4583         8.1621         7.8691         -0.91         0.90           31         8.1371         7.8428         7.5522         -0.95         0.93           32         7.8299         7.5377         7.2498         -0.98         0.97           33         7.5359         7.2461         6.9611         -1.02         1.00           34         7.2546         6.9673         6.8854         -1.06         1.04           35         6.9652         6.7008         6.4222         -1.10         1.07           36         6.7273         6.4459         6.1707         -1.13         1.11           37         6.4603         6.2021         5.9304         -1.17         1.14	23	11.2172	10.8634	10.5114	-0.78	0.78
26         9,8975         9,5974         9,2980         -0.76         0.76           27         9,5129         9,2132         8,9148         -0.80         0.80           28         9,1454         8,8465         8,5496         -0.84         0.83           29         8,7942         8,4964         8,2013         -0.87         0.86           30         8,4563         8,1621         7,8691         -0.91         0.90           31         8,1371         7,8428         7,5522         -0.95         0.93           32         7,8299         7,5377         7,2498         -0.98         0.97           33         7,5359         7,2461         6,9611         -1.02         1.00           34         7,2546         6,9673         6,6854         -1.06         1.04           35         6,9852         6,7008         6,4222         -1.10         1.07           36         6,7273         6,4459         6,1707         -1.13         1.11           37         6,4803         6,2021         5,9304         -1,17         1.14           39         6,0170         5,7454         5,4812         -1,25         1,22	24	10.7475	10.4216	10.0964	-0.75	0.75
27         9.5129         9.2132         8.9148         -0.80         0.80           28         9.1454         8.8465         8.5496         -0.84         0.83           29         8.7942         8.4964         8.2013         -0.87         0.86           30         8.4583         8.1621         7.8691         -0.91         0.90           31         8.1371         7.8428         7.5522         -0.96         0.93           32         7.8299         7.5377         7.2498         -0.98         0.97           33         7.5559         7.2461         6.9611         -1.02         1.00           34         7.2546         6.9673         6.6854         -1.06         1.04           35         6.9862         6.7008         6.4222         -1.10         1.07           36         6.7273         6.4459         6.1707         -1.13         1.11           37         6.4803         6.2021         5.9304         -1.17         1.14           39         6.0710         5.7454         5.4812         -1.25         1.22           40         5.7997         5.5316         5.2712         -1.29         1.25	25	10.3000	10.0000	9.7000	-0.75	0.75
28         9.1454         8.8465         8.5496         -0.84         0.83           29         8.7942         8.4964         8.2013         -0.87         0.86           30         8.4583         8.1621         7.8691         -0.91         0.90           31         8.1371         7.8428         7.5522         -0.95         0.93           32         7.8299         7.5377         7.2498         -0.98         0.97           33         7.5359         7.2461         6.9611         -1.02         1.00           34         7.2546         6.9673         6.6854         -1.06         1.04           35         6.9852         6.7008         6.4222         -1.10         1.07           36         6.7273         6.4459         6.1707         -1.13         1.11           37         6.4803         6.2021         5.9304         -1.17         1.14           38         6.2437         5.9687         5.7007         -1.21         1.18           39         6.0170         5.7454         5.4812         -1.25         1.22           40         5.7997         5.5316         5.2712         -1.29         1.25	26	9.8975	9.5974	9.2980	-0.76	0.76
29         8.7942         8.4964         8.2013         -0.87         0.86           30         8.4583         8.1621         7.8691         -0.91         0.90           31         8.1371         7.8428         7.5522         -0.95         0.93           32         7.8299         7.5377         7.2498         -0.98         0.97           33         7.5359         7.2461         6.9611         -1.02         1.00           34         7.2546         6.9673         6.6854         -1.06         1.04           35         6.9852         6.7008         6.4222         -1.10         1.07           36         6.7273         6.4459         6.1707         -1.13         1.11           37         6.4803         6.2021         5.9304         -1.17         1.14           38         6.2437         5.9687         5.7007         -1.21         1.18           39         6.0170         5.7454         5.4812         -1.25         1.22           40         5.7997         5.5316         5.2712         -1.29         1.25           41         5.5914         5.3269         5.0704         -1.33         1.29	27	9.5129	9.2132	8.9148	-0.80	0.80
30         8.4583         8.1621         7.8691         -0.91         0.90           31         8.1371         7.8428         7.5522         -0.95         0.93           32         7.8299         7.5377         7.2498         -0.98         0.97           33         7.5359         7.2461         6.9611         -1.02         1.00           34         7.2546         6.9673         6.6854         -1.06         1.04           35         6.9852         6.7008         6.4222         -1.10         1.07           36         6.7273         6.4459         6.1707         -1.13         1.11           37         6.4803         6.2021         5.9304         -1.17         1.14           38         6.2437         5.9687         5.7007         -1.21         1.18           39         6.0170         5.7454         5.4812         -1.25         1.22           40         5.7997         5.5316         5.2712         -1.29         1.25           41         5.5914         5.3269         5.0704         -1.33         1.29           42         5.3916         5.1308         4.8783         -1.37         1.33	28	9.1454	8.8465	8.5496	-0.84	0.83
31         8.1371         7.8428         7.5522         -0.95         0.93           32         7.8299         7.5377         7.2498         -0.98         0.97           33         7.5359         7.2461         6.9611         -1.02         1.00           34         7.2546         6.9673         6.6854         -1.06         1.04           35         6.9852         6.7008         6.4222         -1.10         1.07           36         6.7273         6.4459         6.1707         -1.13         1.11           37         6.4803         6.2021         5.9304         -1.17         1.14           38         6.2437         5.9687         5.7007         -1.21         1.18           39         6.0170         5.7454         5.4812         -1.25         1.22           40         5.7997         5.5316         5.2712         -1.29         1.25           41         5.5914         5.3269         5.0704         -1.33         1.29           42         5.3916         5.1308         4.8783         -1.37         1.33           43         5.2001         4.9430         4.6944         -1.41         1.36	29	8.7942	8.4964	8.2013	-0.87	0.86
32         7.8299         7.5377         7.2498         -0.98         0.97           33         7.5359         7.2461         6.9611         -1.02         1.00           34         7.2546         6.9673         6.6854         -1.06         1.04           35         6.9852         6.7008         6.4222         -1.10         1.07           36         6.7273         6.4459         6.1707         -1.13         1.11           37         6.4803         6.2021         5.9304         -1.17         1.14           38         6.2437         5.9687         5.7007         -1.21         1.18           39         6.0170         5.7454         5.4812         -1.25         1.22           40         5.7997         5.5316         5.2712         -1.29         1.25           41         5.5914         5.3269         5.0704         -1.33         1.29           42         5.3916         5.1308         4.8783         -1.37         1.33           43         5.2001         4.9430         4.6944         -1.41         1.36           44         5.0163         4.7630         4.5185         -1.45         1.40	30	8.4583	8.1621	7.8691	-0.91	0.90
33         7.5359         7.2461         6.9611         -1.02         1.00           34         7.2546         6.9673         6.6854         -1.06         1.04           35         6.9852         6.7008         6.4222         -1.10         1.07           36         6.7273         6.4459         6.1707         -1.13         1.11           37         6.4803         6.2021         5.9304         -1.17         1.14           38         6.2437         5.9687         5.7007         -1.21         1.18           39         6.0170         5.7454         5.4812         -1.25         1.22           40         5.7997         5.5316         5.2712         -1.29         1.25           41         5.5914         5.3269         5.0704         -1.33         1.29           42         5.3916         5.1308         4.8783         -1.37         1.33           43         5.2001         4.9430         4.6944         -1.41         1.36           44         5.0163         4.7630         4.5185         -1.45         1.40           45         4.8400         4.5905         4.3500         -1.49         1.44	31	8.1371	7.8428	7.5522	-0.95	0.93
34         7.2546         6.9673         6.8854         -1.06         1.04           35         6.9852         6.7008         6.4222         -1.10         1.07           36         6.7273         6.4459         6.1707         -1.13         1.11           37         6.4803         6.2021         5.9304         -1.17         1.14           38         6.2437         5.9687         5.7007         -1.21         1.18           39         6.0170         5.7454         5.4812         -1.25         1.22           40         5.7997         5.5316         5.2712         -1.29         1.25           41         5.5914         5.3269         5.0704         -1.33         1.29           42         5.3916         5.1308         4.8783         -1.37         1.33           43         5.2001         4.9430         4.6944         -1.41         1.36           44         5.0163         4.7630         4.5185         -1.45         1.40           45         4.8400         4.5905         4.3500         -1.49         1.44           46         4.6708         4.4252         4.1887         -1.53         1.47	32	7.8299	7.5377	7.2498	-0.98	0.97
35         6.9852         6.7008         6.4222         -1.10         1.07           36         6.7273         6.4459         6.1707         -1.13         1.11           37         6.4803         6.2021         5.9304         -1.17         1.14           38         6.2437         5.9687         5.7007         -1.21         1.18           39         6.0170         5.7454         5.4812         -1.25         1.22           40         5.7997         5.5316         5.2712         -1.29         1.25           41         5.5914         5.3269         5.0704         -1.33         1.29           42         5.3916         5.1308         4.8783         -1.37         1.33           43         5.2001         4.9430         4.6944         -1.41         1.36           44         5.0163         4.7630         4.5185         -1.45         1.40           45         4.8400         4.5905         4.3500         -1.49         1.44           46         4.6708         4.4252         4.1887         -1.53         1.47           47         4.5083         4.2666         4.0342         -1.61         1.55	33	7.5359	7.2461	6.9611	-1.02	1.00
36         6.7273         6.4459         6.1707         -1.13         1.11           37         6.4803         6.2021         5.9304         -1.17         1.14           38         6.2437         5.9687         5.7007         -1.21         1.18           39         6.0170         5.7454         5.4812         -1.25         1.22           40         5.7997         5.5316         5.2712         -1.29         1.25           41         5.5914         5.3269         5.0704         -1.33         1.29           42         5.3916         5.1308         4.8783         -1.37         1.33           43         5.2001         4.9430         4.6944         -1.41         1.36           44         5.0163         4.7630         4.5185         -1.45         1.40           45         4.8400         4.5905         4.3500         -1.49         1.44           46         4.6708         4.4252         4.1887         -1.53         1.47           47         4.5083         4.2666         4.0342         -1.61         1.55           49         4.2026         3.9686         3.7443         -1.65         1.59	34	7.2546	6.9673	6.6854	-1.06	1.04
37         6.4803         6.2021         5.9304         -1.17         1.14           38         6.2437         5.9687         5.7007         -1.21         1.18           39         6.0170         5.7454         5.4812         -1.25         1.22           40         5.7997         5.5316         5.2712         -1.29         1.25           41         5.5914         5.3269         5.0704         -1.33         1.29           42         5.3916         5.1308         4.8783         -1.37         1.33           43         5.2001         4.9430         4.6944         -1.41         1.36           44         5.0163         4.7630         4.5185         -1.45         1.40           45         4.8400         4.5905         4.3500         -1.49         1.44           46         4.6708         4.4252         4.1887         -1.53         1.47           47         4.5083         4.2666         4.0342         -1.57         1.51           48         4.3524         4.1145         3.8862         -1.61         1.55           49         4.2026         3.9686         3.7443         -1.65         1.59	35	6.9852	6.7008	6.4222	-1.10	1.07
38         6.2437         5.9687         5.7007         -1.21         1.18           39         6.0170         5.7454         5.4812         -1.25         1.22           40         5.7997         5.5316         5.2712         -1.29         1.25           41         5.5914         5.3269         5.0704         -1.33         1.29           42         5.3916         5.1308         4.8783         -1.37         1.33           43         5.2001         4.9430         4.6944         -1.41         1.36           44         5.0163         4.7630         4.5185         -1.45         1.40           45         4.8400         4.5905         4.3500         -1.49         1.44           46         4.6708         4.4252         4.1887         -1.53         1.47           47         4.5083         4.2666         4.0342         -1.57         1.51           48         4.3524         4.1145         3.8862         -1.61         1.55           49         4.2026         3.9686         3.7443         -1.65         1.59           50         4.0588         3.8287         3.6084         -1.70         1.62	36	6.7273	6.4459	6.1707	-1.13	1.11
39         6.0170         5.7454         5.4812         -1.25         1.22           40         5.7997         5.5316         5.2712         -1.29         1.25           41         5.5914         5.3269         5.0704         -1.33         1.29           42         5.3916         5.1308         4.8783         -1.37         1.33           43         5.2001         4.9430         4.6944         -1.41         1.36           44         5.0163         4.7630         4.5185         -1.45         1.40           45         4.8400         4.5905         4.3500         -1.49         1.44           46         4.6708         4.4252         4.1887         -1.53         1.47           47         4.5083         4.2666         4.0342         -1.57         1.51           48         4.3524         4.1145         3.8862         -1.61         1.55           49         4.2026         3.9686         3.7443         -1.65         1.59           50         4.0588         3.8287         3.6084         -1.70         1.62           51         3.9206         3.6943         3.4780         -1.74         1.66	37	6.4803	6.2021	5.9304	-1.17	1.14
40         5.7997         5.5316         5.2712         -1.29         1.25           41         5.5914         5.3269         5.0704         -1.33         1.29           42         5.3916         5.1308         4.8783         -1.37         1.33           43         5.2001         4.9430         4.6944         -1.41         1.36           44         5.0163         4.7630         4.5185         -1.45         1.40           45         4.8400         4.5905         4.3500         -1.49         1.44           46         4.6708         4.4252         4.1887         -1.53         1.47           47         4.5083         4.2666         4.0342         -1.57         1.51           48         4.3524         4.1145         3.8862         -1.61         1.55           49         4.2026         3.9686         3.7443         -1.65         1.59           50         4.0588         3.8287         3.6084         -1.70         1.62           51         3.9206         3.6943         3.4780         -1.74         1.66           52         3.7878         3.5654         3.3531         -1.82         1.74	38	6.2437	5.9687	5.7007	-1.21	1.18
41       5.5914       5.3269       5.0704       -1.33       1.29         42       5.3916       5.1308       4.8783       -1.37       1.33         43       5.2001       4.9430       4.6944       -1.41       1.36         44       5.0163       4.7630       4.5185       -1.45       1.40         45       4.8400       4.5905       4.3500       -1.49       1.44         46       4.6708       4.4252       4.1887       -1.53       1.47         47       4.5083       4.2666       4.0342       -1.57       1.51         48       4.3524       4.1145       3.8862       -1.61       1.55         49       4.2026       3.9686       3.7443       -1.65       1.59         50       4.0588       3.8287       3.6084       -1.70       1.62         51       3.9206       3.6943       3.4780       -1.74       1.66         52       3.7878       3.5654       3.3531       -1.78       1.70         53       3.6601       3.4416       3.2332       -1.82       1.74	39	6.0170	5.7454	5.4812	-1.25	1.22
42       5.3916       5.1308       4.8783       -1.37       1.33         43       5.2001       4.9430       4.6944       -1.41       1.36         44       5.0163       4.7630       4.5185       -1.45       1.40         45       4.8400       4.5905       4.3500       -1.49       1.44         46       4.6708       4.4252       4.1887       -1.53       1.47         47       4.5083       4.2666       4.0342       -1.57       1.51         48       4.3524       4.1145       3.8862       -1.61       1.55         49       4.2026       3.9686       3.7443       -1.65       1.59         50       4.0588       3.8287       3.6084       -1.70       1.62         51       3.9206       3.6943       3.4780       -1.74       1.66         52       3.7878       3.5654       3.3531       -1.78       1.70         53       3.6601       3.4416       3.2332       -1.82       1.74	40	5.7997	5.5316	5.2712	-1.29	1.25
43       5.2001       4.9430       4.6944       -1.41       1.36         44       5.0163       4.7630       4.5185       -1.45       1.40         45       4.8400       4.5905       4.3500       -1.49       1.44         46       4.6708       4.4252       4.1887       -1.53       1.47         47       4.5083       4.2666       4.0342       -1.57       1.51         48       4.3524       4.1145       3.8862       -1.61       1.55         49       4.2026       3.9686       3.7443       -1.65       1.59         50       4.0588       3.8287       3.6084       -1.70       1.62         51       3.9206       3.6943       3.4780       -1.74       1.66         52       3.7878       3.5654       3.3531       -1.78       1.70         53       3.6601       3.4416       3.2332       -1.82       1.74	41	5.5914	5.3269	5.0704	-1.33	1.29
44       5.0163       4.7630       4.5185       -1.45       1.40         45       4.8400       4.5905       4.3500       -1.49       1.44         46       4.6708       4.4252       4.1887       -1.53       1.47         47       4.5083       4.2666       4.0342       -1.57       1.51         48       4.3524       4.1145       3.8862       -1.61       1.55         49       4.2026       3.9686       3.7443       -1.65       1.59         50       4.0588       3.8287       3.6084       -1.70       1.62         51       3.9206       3.6943       3.4780       -1.74       1.66         52       3.7878       3.5654       3.3531       -1.78       1.70         53       3.6601       3.4416       3.2332       -1.82       1.74	42	5.3916	5.1308	4.8783	-1.37	1.33
45       4.8400       4.5905       4.3500       -1.49       1.44         46       4.6708       4.4252       4.1887       -1.53       1.47         47       4.5083       4.2666       4.0342       -1.57       1.51         48       4.3524       4.1145       3.8862       -1.61       1.55         49       4.2026       3.9686       3.7443       -1.65       1.59         50       4.0588       3.8287       3.6084       -1.70       1.62         51       3.9206       3.6943       3.4780       -1.74       1.66         52       3.7878       3.5654       3.3531       -1.78       1.70         53       3.6601       3.4416       3.2332       -1.82       1.74	43	5.2001	4.9430	4.6944	-1.41	1.36
46       4.6708       4.4252       4.1887       -1.53       1.47         47       4.5083       4.2666       4.0342       -1.57       1.51         48       4.3524       4.1145       3.8862       -1.61       1.55         49       4.2026       3.9686       3.7443       -1.65       1.59         50       4.0588       3.8287       3.6084       -1.70       1.62         51       3.9206       3.6943       3.4780       -1.74       1.66         52       3.7878       3.5654       3.3531       -1.78       1.70         53       3.6601       3.4416       3.2332       -1.82       1.74	44	5.0163	4.7630	4.5185		1.40
47       4.5083       4.2666       4.0342       -1.57       1.51         48       4.3524       4.1145       3.8862       -1.61       1.55         49       4.2026       3.9686       3.7443       -1.65       1.59         50       4.0588       3.8287       3.6084       -1.70       1.62         51       3.9206       3.6943       3.4780       -1.74       1.66         52       3.7878       3.5654       3.3531       -1.78       1.70         53       3.6601       3.4416       3.2332       -1.82       1.74	45	4.8400	4.5905	4.3500	-1.49	1.44
48       4.3524       4.1145       3.8862       -1.61       1.55         49       4.2026       3.9686       3.7443       -1.65       1.59         50       4.0588       3.8287       3.6084       -1.70       1.62         51       3.9206       3.6943       3.4780       -1.74       1.66         52       3.7878       3.5654       3.3531       -1.78       1.70         53       3.6601       3.4416       3.2332       -1.82       1.74	46	4.6708	4.4252	4.1887	-1.53	1.47
49       4.2026       3.9686       3.7443       -1.65       1.59         50       4.0588       3.8287       3.6084       -1.70       1.62         51       3.9206       3.6943       3.4780       -1.74       1.66         52       3.7878       3.5654       3.3531       -1.78       1.70         53       3.6601       3.4416       3.2332       -1.82       1.74	47	4.5083	4.2666	4.0342		1.51
50     4.0588     3.8287     3.6084     -1.70     1.62       51     3.9206     3.6943     3.4780     -1.74     1.66       52     3.7878     3.5654     3.3531     -1.78     1.70       53     3.6601     3.4416     3.2332     -1.82     1.74	48	4.3524	4.1145	3.8862	-1.61	1.55
51     3.9206     3.6943     3.4780     -1.74     1.66       52     3.7878     3.5654     3.3531     -1.78     1.70       53     3.6601     3.4416     3.2332     -1.82     1.74	49	4.2026	3.9686	3.7443	-1.65	1.59
52     3.7878     3.5654     3.3531     -1.78     1.70       53     3.6601     3.4416     3.2332     -1.82     1.74		4.0588	3.8287			1.62
53 3.6601 3.4416 3.2332 -1.82 1.74						
54         3.5374         3.3227         3.1183         -1.87         1.78						
	54	3.5374	3.3227	3.1183	-1.87	1.78

				i diloti	ons and contr	_
55	3.4195	3.2085	3.0079	-1.91	1.82	
56	3.3060	3.0989	2.9021	-1.95	1.85	
57	3.1969	2.9935	2.8005	-2.00	1.89	
58	3.0919	2.8922	2.7029	-2.04	1.93	
59	2.9909	2.7948	2.6092	-2.08	1.97	
60	2.8936	2.7012	2.5193	-2.13	2.01	
61	2.8000	2.6112	2.4328	-2.17	2.05	
62	2.7099	2.5246	2.3498	-2.22	2.09	
63	2.6232	2.4413	2.2700	-2.26	2.13	
64	2.5396	2.3611	2.1932	-2.31	2.17	
65	2.4591	2.2840	2.1195	-2.36	2.21	
66	2.3815	2.2098	2.0486	-2.40	2.25	
67	2.3068	2.1383	1.9803	-2.45	2.29	
68	2.2347	2.0695	1.9147	-2.49	2.34	
69	2.1652	2.0032	1.8516	-2.54	2.38	
70	2.0983	1.9393	1.7908	-2.59	2.42	
71	2.0337	1.8778	1.7324	-2.63	2.46	
72	1.9714	1.8186	1.6761	-2.68	2.50	
73	1.9113	1.7614	1.6219	-2.73	2.54	
74	1.8533	1.7064	1.5697	-2.78	2.58	
75	1.7974	1.6533	1.5194	-2.83	2.63	
76	1.7434	1.6021	1.4710	-2.88	2.67	
77	1.6913	1.5528	1.4243	-2.92	2.71	
78	1.6409	1.5051	1.3794	-2.97	2.75	
79	1.5923	1.4592	1.3360	-3.02	2.80	
80	1.5454	1.4149	1.2942	-3.07	2.84	
81	1.5000	1.3721	1.2540	-3.12	2.88	
82	1.4562	1.3308	1.2151	-3.17	2.93	
83	1.4139	1.2910	1.1776	-3.22	2.97	
84	1.3730	1.2525	1.1415	-3.27	3.01	
85	1.3335	1.2153	1.1066	-3.32	3.06	
86	1.2953	1.1794	1.0730	-3.38	3.10	
87	1.2583	1.1448	1.0405	-3.43	3.15	
88	1.2226	1.1113	1.0092	-3.48	3.19	
89	1.1880	1.0789	0.9789	-3.53	3.24	
90	1.1546	1.0476	0.9497	-3.58	3.28	
91	1.1223	1.0174	0.9215	-3.64	3.33	
92	1.0910	0.9882	0.8942	-3.69	3.37	
93	1.0607	0.9599	0.8679	-3.74	3.42	
94	1.0314	0.9326	0.8424	-3.80	3.46	
95	1.0030	0.9061	0.8179	-3.85	3.51	
96	0.9756	0.8806	0.7941	-3.90	3.55	
97	0.9490	0.8558	0.7711	-3.96	3.60	
98	0.9232	0.8319	0.7489	-4.01	3.64	_

99	0.8983	0.8088	0.7275	-4.07	3.69
100	0.8741	0.7863	0.7067	-4.12	3.74
101	0.8507	0.7646	0.6867	-4.18	3.78
102	0.8281	0.7436	0.6672	-4.23	3.83
103	0.8061	0.7233	0.6484	-4.29	3.88
104	0.7848	0.7036	0.6303	-4.34	3.92
105	0.7641	0.6845	0.6127	-4.40	3.97
106	0.7441	0.6661	0.5957	-4.46	4.02
107	0.7247	0.6482	0.5792	-4.51	4.07
108	0.7059	0.6308	0.5632	-4.57	4.12
109	0.6877	0.6140	0.5478	-4.63	4.16
110	0.6700	0.5977	0.5328	-4.69	4.21
111	0.6528	0.5820	0.5183	-4.74	4.26
112	0.6361	0.5667	0.5043	-4.80	4.31
113	0.6200	0.5518	0.4907	-4.86	4.36
114	0.6043	0.5374	0.4775	-4.92	4.41
115	0.5891	0.5235	0.4648	-4.98	4.45
116	0.5743	0.5100	0.4524	-5.04	4.50
117	0.5600	0.4968	0.4404	-5.10	4.55
118	0.5460	0.4841	0.4288	-5.16	4.60
119	0.5325	0.4717	0.4175	-5.22	4.65
120	0.5194	0.4597	0.4066	-5.28	4.70

## 8. Dimensional drawings

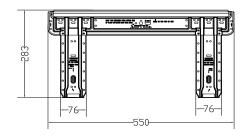






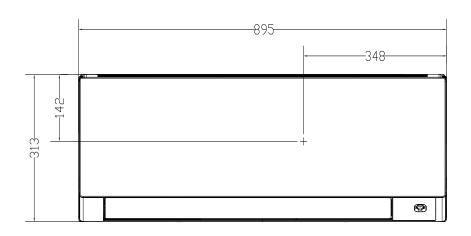






## 9. Center of gravity

unit:mm





## 10. Service Diagnosis

## 10.1 Caution for Diagnosis

The operation lamp flashes when any of the following errors is detected.

- 1. When a protection device of the indoor or outdoor unit is activated or when the thermistor malfunctions, disabling equipment operation.
- 2. When a signal transmission error occurs between the indoor and outdoor units. In either case, conduct the diagnostic procedure described in the following pages.

## 10.2 Problem Symptoms and Measures

Symptom	Check Item	Details of Measure		
None of the units	Check the power supply.	Check to make sure that the rated voltage is supplied.		
operates	Check the indoor PCB	Check to make sure that the indoor PCB is broken		
Operation sometimes stops.	Check the power supply.	A power failure of 2 to 10 cycles can stop air conditioner operation.		
Equipment operates but does not cool, or does	Check for faulty operation of the electronic expansion valve.	Set the units to cooling operation, and compare the temperatures of the liquid side connection pipes of the connection section among rooms to check the opening and closing operation of the electronic expansion valves of the individual units.		
not heat (only for heat pump)	Diagnosis by service port pressure and operating current.	Check for insufficient gas.		
Large operating noise and vibrations	Check the installation condition.	Check to make sure that the required spaces for installation (specified in the Technical Guide, etc.) are provided.		

## 10.3 Error Codes and Description indoor display

		Coo	de indica	ition				
	Indoor displaying panel code indication  Only For 498 and 498A display (Red/Green Time Run □On★Flash■		Outdoor (LED1 flash times)	fault description	Reference Page			
Indoor and Outdoor			Off)	•	*	15	Communication fault between indoor and outdoor	Page.42
Outdoor	E7	Directly display					units	
	E1	Directly display	*			/	Indoor temperature sensor	Page.32
Indoor	E2	Directly display	*		<u> </u>	/	Indoor coil sensor failure	Page.32
Malfunction		Directly display	*		*	1	Indoor eeprom failure	Page.33
	E14	Directly display			*	/	Indoor fan failure	Page.34
	E5	Trouble record			*	22	Internal unit antifreeze protection	/
	E9	Trouble record		_	*	21	Internal unit overload	Page.45
	F12	Directly display		<u>−</u>	Î	1	Eeprom failure	Page.33
	F1	Directly display		*	*	2	IPM failure	Page.37
		Birootiy diopiay					AC current overcurrent	<u> </u>
	F22	Directly display	<b>*</b>	*		3	protection	Page.38
	F3	Directly display	•	*	•	4	Communication error between module board and main PCB board.	Page.39
	F20	Trouble record		*		5	High pressure protection	Page.45
						6	Power over/under voltage	
	F19	Trouble record		* *		6 7	protection Compressor stall / press	Page.40
	F27	Directly display	_	<u>^</u>	<u>-</u>	8	instantaneous stop Compressor discarging	Page.41
	F4	Directly display	<b>⊢</b> _				temperature protection	
	F8	Trouble record		<u>*</u>	<u>□</u>	9	Abnormal of DC motor	Page.36
	F21	Directly display			*	10	Abnormal of piping sensor Suction temperature sensor	Page.32
	F7	Directly display	•	*		11	failure  Abnormal of outdoor	Page.32
	F6	Directly display		*		12	ambient sensor Abnormal of compressor	Page.32
Outdoor Malfunction	F25	Directly display	*			13	discharge sensor	Page.32
Manariotion	F13	Trouble record		*		16	Lack of refrigerant	1
	F14	Trouble record		*		17	4-way valve reverse failure	Page.
	F11	Directly display	-	*		18	Compressor jam (only for spdu)	Page.44
	F28	Directly display	•	*		19	Module PWM select circuit error	Page.44
	F15	Trouble record	•	*		20	Outdoor terminal block temperature protection	Page.
	F2	Trouble record		*		24	Instantaneous over-current protection of the compressor	Page.38
	F23	Trouble record	•	*		25	Compressor U-phase overcurrent Compressor V-phase overcurrent Compressor W-phase overcurrent	Page.38
	F9	Trouble record		1		26	Module reset	Page.46
	F24	Trouble record	*		*	27	CT disconnection	/ ugo.40
	F34	Trouble record		<del>_</del>	^	37	Outdoor coil protection	
	F35	Trouble record	•	*		38	Compressor driver board failure	1
	F43	1	•	*		46	Model matching abnormality	1

#### 10.3.1 Thermistor or Related Abnormality

Indoor Display E1: Room temperature sensor failure

E2: Heat-exchange sensor failure

Outdoor display LED1 flash 10 times: Defrost temperature sensor failure

LED1 flash 11 times: Suction temperature sensor failure LED1 flash 12 times: Ambient temperature sensor failure

LED1 flash 13 times: Discharge temperature sensor failure

Method of Malfunction Detection

The temperatures detected by the thermistors are used to determine thermistor errors

Malfunction Decision Conditions When the thermistor input is more than 4.92V or less than 0.08V during compressor operation.

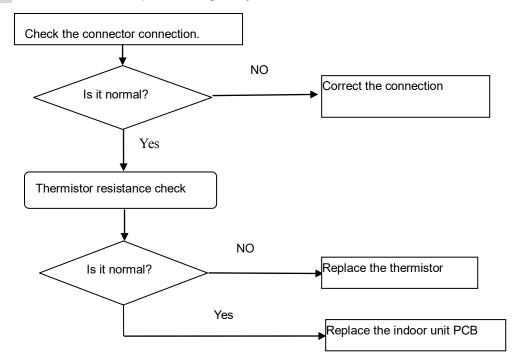
Note: The values vary slightly in some models

Supposed Causes

- Faulty connector connection
- Faulty thermistor
- Faulty PCB

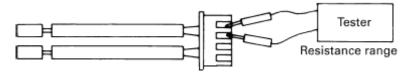
Troubleshooting

\* Caution Be sure to turn off power switch before connect or disconnect connector, or else parts damage may be occurred.



Thermistor resistance check method:

Remove the connector of the thermistor on the PCB, and measure the resistance of thermistor using tester. The relationship between normal temperature and resistance is shown in the value of indoor thermistor.



#### 10.3.2 EEPROM abnormal

Indoor Display

E4: Indoor EEPROM error

Indoor display

F12: Outdoor EEPROM error; Outdoor LED1 flash 1 times

Method of
Malfunction
Detection

The Data detected by the EEPROM are used to determine MCU

Malfunction
Decision
Conditions

When the data of EEPROM is error or the EEPROM is damaged

Supposed Causes

Faulty EEPROM data

■ Faulty EEPROM

■ Faulty PCB

Troubleshooting

\* Caution Be sure to turn off power switch before connect or disconnect connector, or parts damage may be occurred.

Replace the indoor or outdoor mainboard.

#### 10.3.3 Indoor fan motor malfunction

#### **Indoor Display** E14 Method of The rotation speed detected by the Hall IC during fan motor operation is used to determine Malfunction abnormal fan motor operation Detection Malfunction when the detected rotation feedback signal don't received in 2 minutes

Conditions

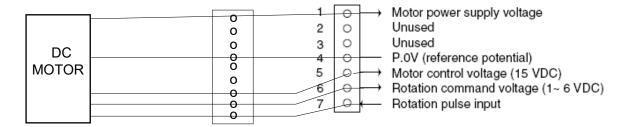
Decision

Supposed Causes ■ Operation halt due to breaking of wire inside the fan motor.

- Operation halt due to breaking of the fan motor lead wires.
- Detection error due to faulty indoor unit PCB.
- Check whether the connecting terminal is damaged.

#### **How to check Fan Motor (DC)**

- 1. Check connector connection. (PCB and the joint box)
- Check motor power supply voltage output (pins 1-4).
- 3. Check motor control voltage (pins 4-5).
- 4. Check rotation command voltage output (pins 4-6).
- Check rotation pulse input (pins 4-7).



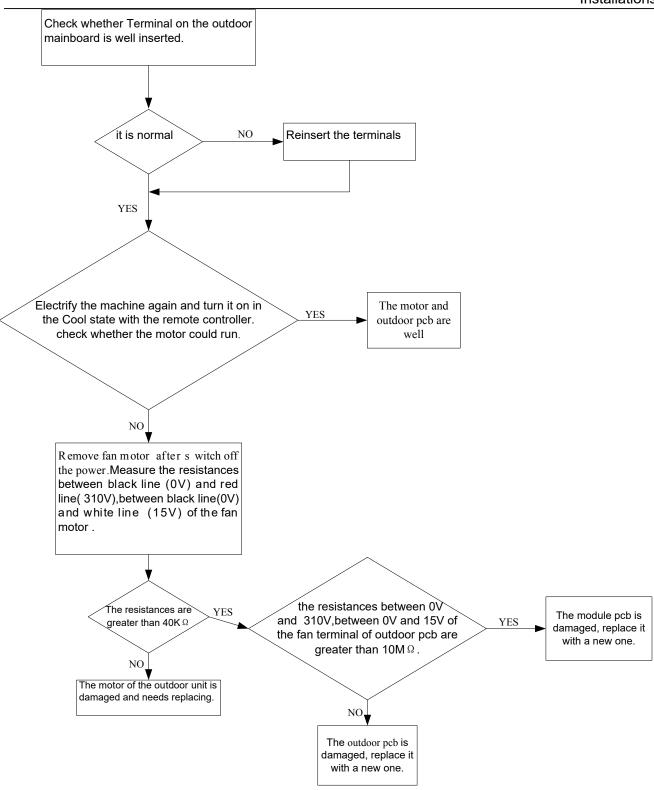
Notes: the a/c is electrifying, don't pull out or insert the terminals of the motor, else the motor would be damaged.

\* Caution Be sure to turn off power switch before connect or disconnect connector, or **Troubleshooting** else parts damage may be occurred.

may be occurred.

10.3.4 Outd Outdoor display	oor DC fan motor fault  LED1 flash 9 times
Method of	DC fan motor is detected by checking the fan running condition and so on
Malfunction Detection	
Malfunction	when the data of EEPROM is error or the EEPROM is damaged
Decision	
Conditions	<u> </u>
Supposed	■ DC fan motor protection dues to the DC fan motor faulty
Causes	■ DC fan motor protection dues to faulty PCB
Troubleshooting	* Caution Be sure to turn off power switch before connect or disconnect connector, or parts damage

Domestic air conditioner



#### 10.3.5 IPM protection

Outdoor display: LED1 flash 2 times

Method of Malfunction Detection IPM protection is detected by checking the compressor running condition and so on

Malfunction Decision Conditions

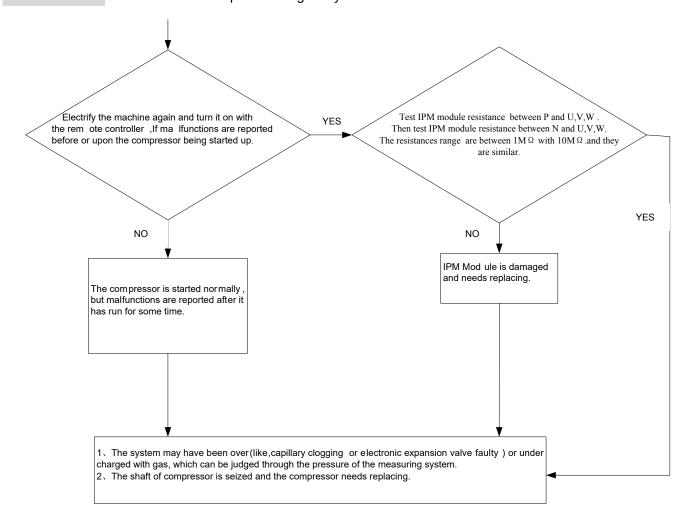
- The system leads to IPM protection due to over current
- The compressor faulty leads to IPM protection
- circuit component of IPM is broken and led to IPM protection

## Supposed Causes

- IPM protection dues to the compressor faulty
- IPM protection dues to faulty PCB of IPM module
- Compressor wiring disconnected

#### Troubleshooting

\* Caution Be sure to turn off power switch before connect or disconnect connector, or else parts damage may be occurred.

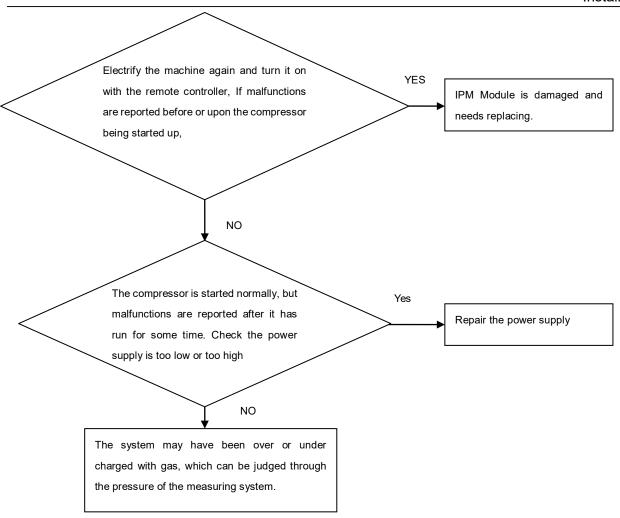


#### 10.3.6 Over-current of the compressor

Outdoor Display: LED1 flash 3 or 24 or 25 times Method of The current of the compressor is too high Malfunction Detection Malfunction when the IPM Module is damaged or the compressor is damaged. Decision Conditions power supply voltage is too low or too high Supposed Faulty **IPM Module** Causes Faulty compressor Faulty power supply

Troubleshooting

Caution Be sure to turn off power switch before connect or disconnect connector, or parts damage may be occurred.



#### 10.3.7 The communication fault between IPM and outdoor PCB

Outdoor display: LED1 flash 4 times

Method of Malfunction Detection Communication is detected by checking the IPM module and the outdoor PCB

Malfunction Decision Conditions

- The outdoor PCB broken leads to communication fault
- The IPM module broken leads to communication fault

Supposed Causes

- The outdoor PCB is broken
- The IPM module is broken
- Communication wiring disconnected

Troubleshooting

\* Caution Be sure to turn off power switch before connect or disconnect connector, or else parts damage may be occurred.

#### 10.3.8 Power Supply Over or under voltage fault

Outdoor display: LED1 flash 6 times The power supply is over voltage

Method of Malfunction Detection An abnormal voltage rise or fall is detected by checking the specified voltage detection circuit.

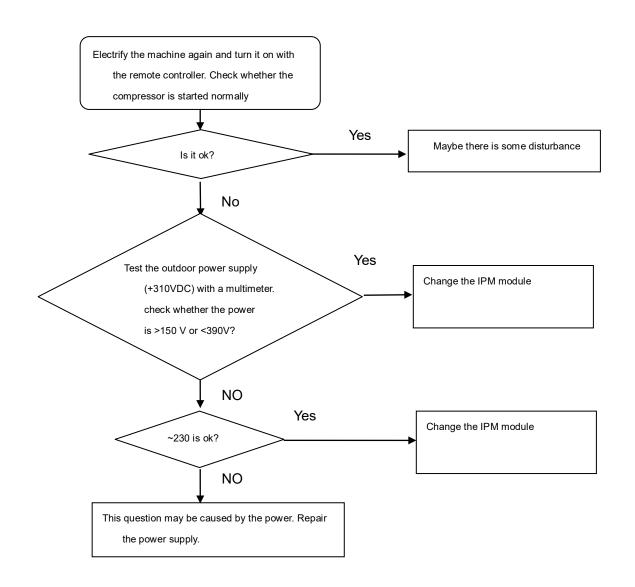
Malfunction Decision Conditions An voltage signal is fed from the voltage detection circuit to the microcomputer

Supposed Causes

- Supply voltage not as specified
- the IPM module is broken
- the outdoor PCB is broken

Troubleshooting

\* Caution Be sure to turn off power switch before connect or disconnect connector, or else parts damage may be occurred.



#### 10.3.9 Overheat Protection For Discharge Temperature

Outdoor display:

LED1 flash 8 times

Method of Malfunction Detection Malfunction Decision Conditions

The Discharge temperature control is checked with the temperature being detected by the Discharge pipe thermistor

when the compressor discharge temperature is above 110°C

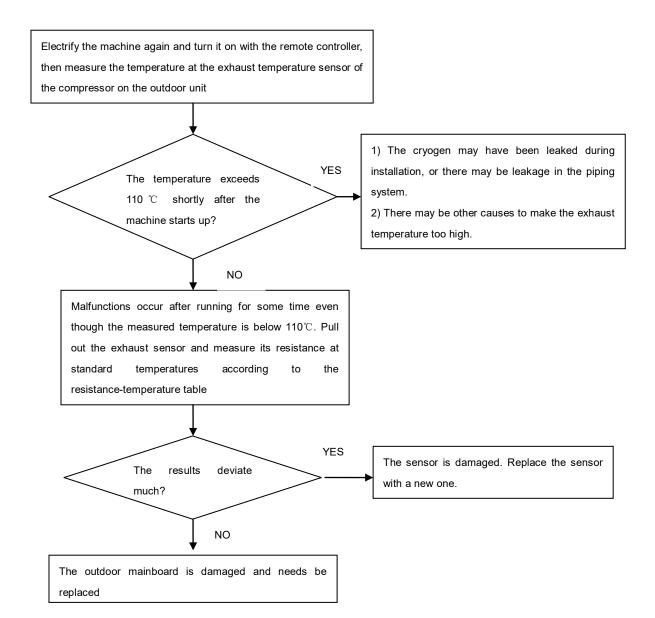
Supposed Causes

- Electronic expansion valve defective
- Faulty thermistor
- Faulty PCB

Troubleshooting

\* Caution Be sure to turn off power switch before connect or disconnect connector,

or else parts damage may be occurred.



#### 10.3.10 The communication fault between indoor and outdoor

Indoor display outdoor display

E7

LED1 flash 15 times

Method of Malfunction Detection Communication is detected by checking the indoor PCB and the outdoor PCB.

Malfunction Decision Conditions

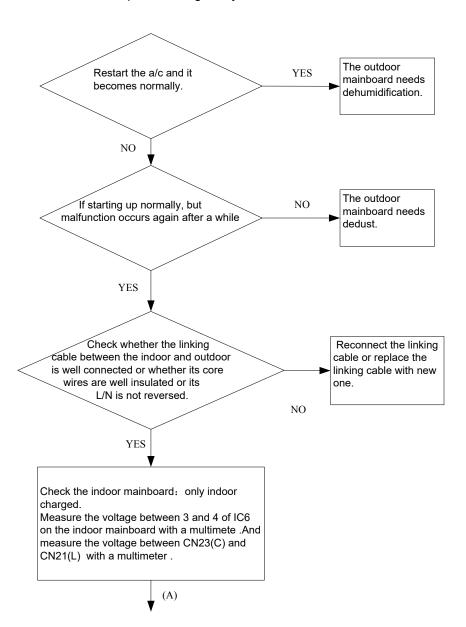
- The outdoor PCB broken leads to communication fault.
- The indoor PCB broken leads to communication fault.

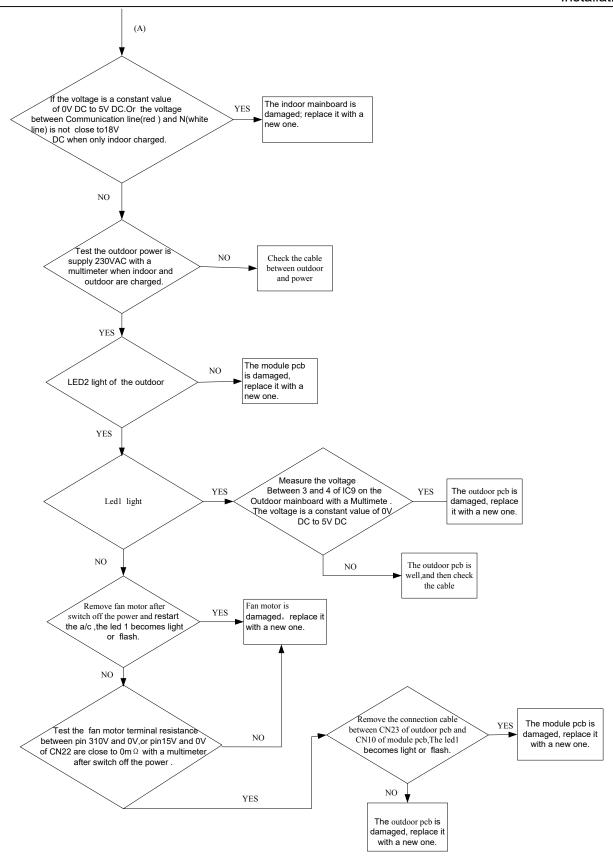
Supposed Causes

- Communication wiring disconnected.
- The indoor PCB is broken.
- The outdoor PCB is broken.
- The Module PCB is broken.

Troubleshooting

\* Caution Be sure to turn off power switch before connect or disconnect connector, or else parts damage may be occurred.





#### 10.3.11 Loss of synchronism detection Inverter side current detection is abnormal

flash 19 times

#### flash 18 times **Outdoor Display** LED1 LED1

Method of Malfunction Detection

The position of the compressor rotor can not detected normally

Malfunction Decision Conditions

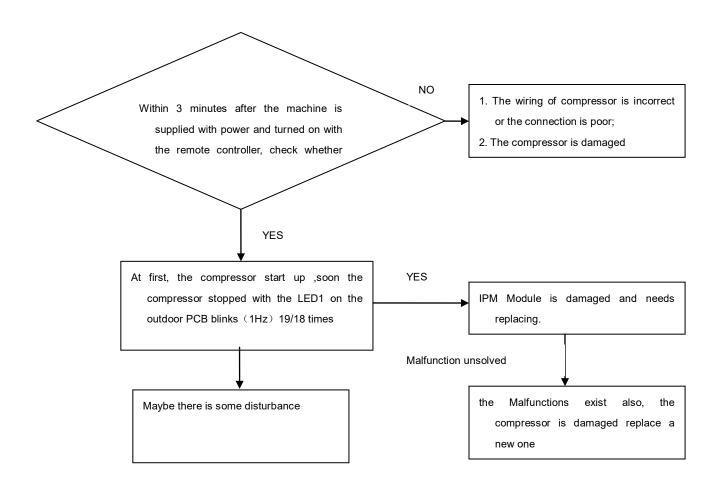
when the wiring of compressor is wrong or the connection is poor; or the compressor is damaged

Supposed Causes

- Faulty The wiring of compressor
- Faulty compressor
- Faulty PCB

Troubleshooting

\* Caution Be sure to turn off power switch before connect or disconnect connector, or parts damage may be occurred.



or

#### 10.3.12 High work-intense protection

Outdoor display

LED1 flash 21 times

Method of Malfunction Detection High work-intense control is activated in the heating mode if the temperature being sensed by the heat exchanger thermistor exceeds the limit.

Malfunction Decision Conditions Activated when the temperature being sensed by the heat exchanger rises above 65℃ twices in 30 minutes.

Supposed Causes

- Faulty electronic expansion valve
- Dirty heat exchanger
- Faulty heat-exchange sensor
- Insufficient gas

Use some tools to measure the pressure of system,

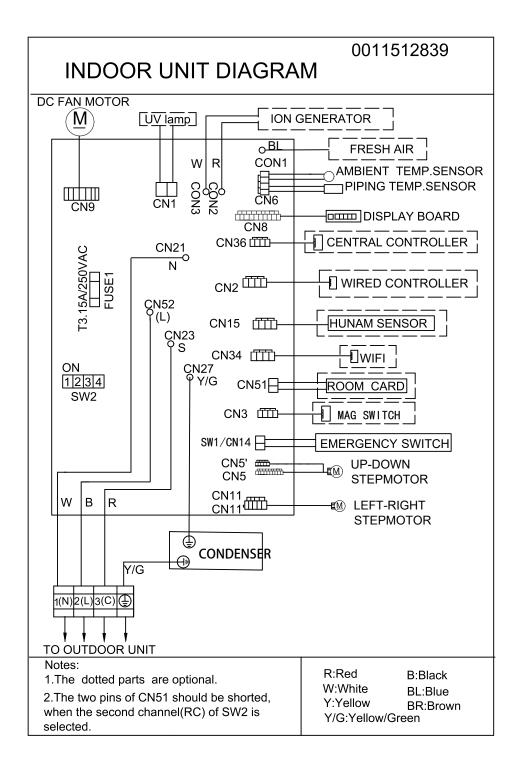
Troubleshooting

\* Caution Be sure to turn off power switch before connect or disconnect connector, else parts damage may be occurred.

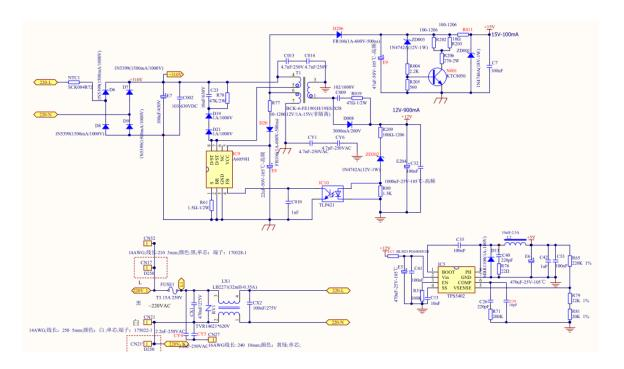
Electrify the machine again and turn it on with the remote controller, check whether the wind temperature is below 65°C 1. Check room temperature and YES The malfunction is reported pipe temperature sensor. after the machine has run 2, the temperature monitoring circuit for some time? of the indoor mainboard NO YES The indoor unit blows poorly 1) Clean the filters due to blocked filters or poor 2) Reinstall the fan. condition of the fan? NO

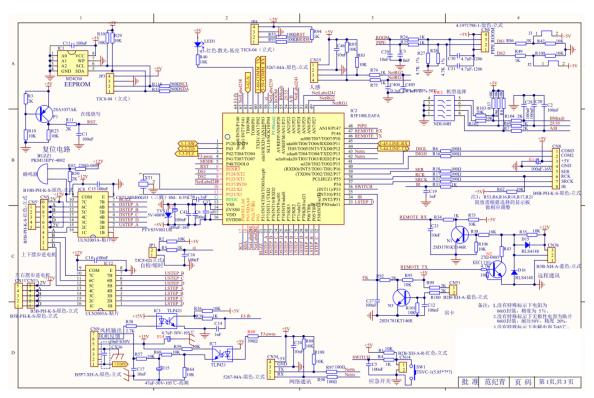
## 11. Wiring diagrams

#### 1.1 INDOOR UNIT



# 11.2 Circuit Diagrams





# REMOVAL PROCEDURE



# **WARNING**

This service information is designed for experienced repair technicians only and is not designed for use by the general public. It does not contain warnings or cautions to advise non-technical individuals of potential dangers in attempting to service a product. Products powered by electricity should be serviced or repaired only by experienced professional technicians. Any attempt to service or Repair the product or products dealt with in this service information by anyone else could result in serious injury or death

Version: V1 Date: 2022-02-15

# Remove of front panel

### Indoor unit

#### 1. Remove the front panel

	Procedure	Points
res		
ve the front panel		
Release the tape		
Hold the front panel by the tabs on the both sides and lift it until it stops with a click.		
	ve the front panel Release the tape  Hold the front panel by the tabs on the both sides and lift it until it stops with a	res  ve the front panel  Release the tape  Hold the front panel by the tabs on the both sides and lift it until it stops with a click.

Step		Procedure	Points
3	Loosen the screw and lift up the control box cover		
4	Pull the wires out of the control box and then release the pivots on both sides of the unit to remove the front panel.		

#### 2. Remove the air filters and horizontal flap

Remo	ve the air filters		
Step		Procedure	Points
2	Lift the right air filter upwards slightly and then pull it out downwards  Lift the left air filter Upwards slightly and then pull it out downwards		
Remo	ve the horizontal		
1	Release the Center of pivot and then release the side of the pivot. Bend the horizontal blade slightly and remove it.		

3

#### 3. Removal of Fan motor and fun

Ren	noval of Lower trim panel		
Step		Procedure	Points
1	Release the fast-assembling lock catch (2EA)and loosen the screw under the right lock catch		■release two catches and then remove the panel .
2	Grip the marked position remove the trim panel.	21 3 4	

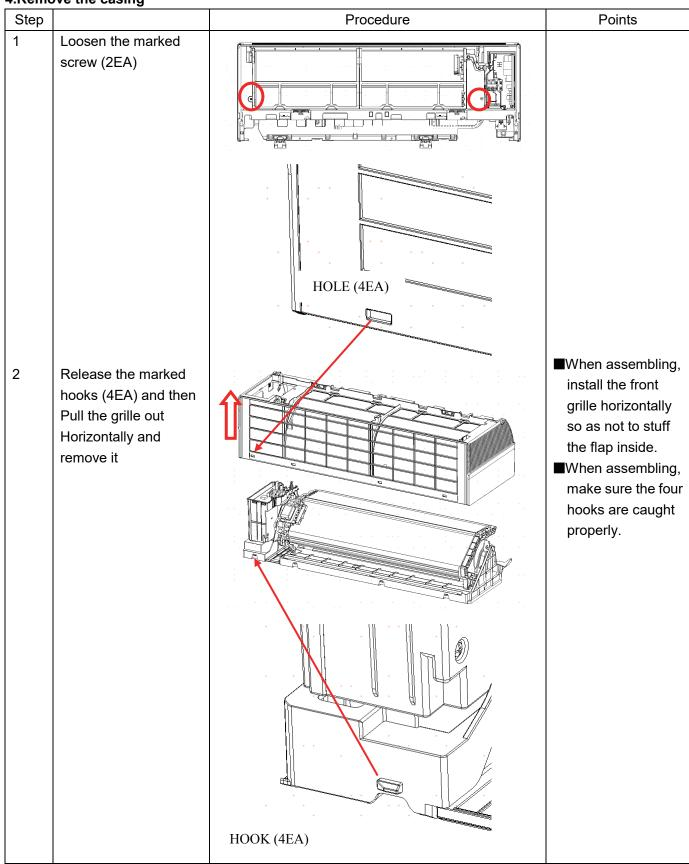
Domestic Air Conditioner

#### Removal Procedure

	moval of base frame A	Procedure	Points
1	Release the the marked fast-assembling lock catch (2EA)	Procedure	Points
2	Remove the drainage pipe and pull the wires out of the joint box (If the uppermost terminal is blocked, remove the Eco Sensor before removing this terminal)	Depart of the second of the se	
3	Grip the marked position of the base frame A and pull it out.		

Remo	oval of Fan motor and fan		
Step		Procedure	Points
1	Loosen the marked screws(2EA) and release the cover of fan motor		
2	Loosen the marked screw (1EA) and then lift up the fan motor and remove it.		
3	Lift up the fan and remove it		

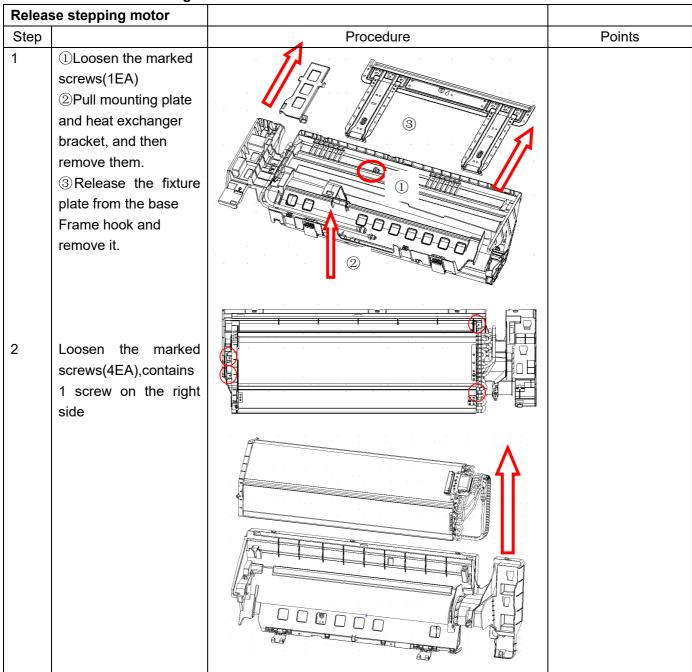
#### 4.Remove the casing



#### 5. Release stepping motor wires and the control box

Step		Procedure	Points
1	Remove stepping motor wires and fun motor wires from the Appliance Control Board, and then Pull the of the wires out of the control box		
2	Loosen the control Box screws (1EA) and then pull it.	Loosen the control Box screw	

#### 6. Removal of Heat Exchanger



# Generalny Dystrybutor Systemów Klimatyzacji i Pomp Ciepła w Polsce:

## REFSYSTEM Sp. z o. o.

ul. Metalowców 5 86-300 Grudziądz +48 723 737 378 www.haier-ac.pl

#### **Producent:**

## Qingdao Haier Air Conditioner Electric Co., Ltd.

Haier Industrial Park, Qianwangang Road, Eco-Tech Development Zone, Qingdao 266555, Shandong, R.P.C. +86 532 88936943

www.haier.com

Haier zastrzega sobie prawo do wprowadzania zmian bez wcześniejszego powiadomienia.